HIGHLIGHTS OF PRESCRIBING INFORMATION

These highlights do not include all the information needed to use DARZALEX safely and effectively. See full prescribing information for DARZALEX.

DARZALEX[®] (daratumumab) injection, for intravenous use Initial U.S. Approval: 2015

RECENT MAJOR CHANGES	
Warnings and Precautions (5.1)	1/2022

-----INDICATIONS AND USAGE-----DARZALEX is a CD38-directed cytolytic antibody indicated for the treatment of adult patients with multiple myeloma:

- in combination with lenalidomide and dexamethasone in newly diagnosed patients who are ineligible for autologous stem cell transplant and in patients with relapsed or refractory multiple myeloma who have received at least one prior therapy
- in combination with bortezomib, melphalan and prednisone in newly diagnosed patients who are ineligible for autologous stem cell transplant
- in combination with bortezomib, thalidomide, and dexamethasone in newly
- diagnosed patients who are eligible for autologous stem cell transplant in combination with bortezomib and dexamethasone in patients who have received at least one prior therapy
- in combination with carfilzomib and dexamethasone in patients with relapsed or refractory multiple myeloma who have received one to three prior lines of therapy
- in combination with pomalidomide and dexamethasone in patients who have received at least two prior therapies including lenalidomide and a proteasome inhibitor
- as monotherapy, in patients who have received at least three prior lines of therapy including a proteasome inhibitor (PI) and an immunomodulatory agent or who are double-refractory to a PI and an immunomodulatory agent. (1)

-----DOSAGE AND ADMINISTRATION------

- Pre-medicate with corticosteroids, antipyretics and antihistamines. (2.3)
- Dilute and administer as an intravenous infusion. (2.5)
- Recommended dose is 16 mg/kg actual body weight. See full prescribing information for drugs used in combination and schedule (2.2)
- Administer post-infusion medications. (2.3)

FULL PRESCRIBING INFORMATION: CONTENTS*

INDICATIONS AND USAGE

- DOSAGE AND ADMINISTRATION 2
 - Important Dosing Information 2.1
 - Recommended Dosage 2.2
 - Recommended Concomitant Medications 2.3
 - 24 **Dosage Modifications for Adverse Reactions**
 - Preparation and Administration 25

DOSAGE FORMS AND STRENGTHS 3

CONTRAINDICATIONS

WARNINGS AND PRECAUTIONS 5

- 5.1 Infusion-Related Reactions
- Interference with Serological Testing 5.2
- 5.3 Neutropenia
- Thrombocytopenia 5.4
- 5.5 Interference with Determination of Complete Response
- Embryo-Fetal Toxicity 5.6
- ADVERSE REACTIONS
- **Clinical Trials Experience** 6.1
- Immunogenicity 6.2
- Postmarketing Experience 6.3
- DRUG INTERACTIONS 7

-----DOSAGE FORMS AND STRENGTHS------

Injection:

- 100 mg/5 mL solution in a single-dose vial (3)
- 400 mg/20 mL solution in a single-dose vial (3)

-----CONTRAINDICATIONS------

Patients with a history of severe hypersensitivity to daratumumab or any of the components of the formulation. (4)

-----WARNINGS AND PRECAUTIONS------

- Infusion-related reactions: Interrupt DARZALEX infusion for infusion-related reactions of any severity. Permanently discontinue the infusion in case of anaphylactic reactions or life-threatening infusion-related reactions and institute appropriate emergency care. (2.4, 5.1
- Interference with cross-matching and red blood cell antibody screening: Type and screen patients prior to starting treatment. Inform blood banks that a patient has received DARZALEX. (5.2, 7.1)
- Neutropenia: Monitor complete blood cell counts periodically during treatment. Monitor patients with neutropenia for signs of infection. Dose delay may be required to allow recovery of neutrophils. (5.3)
- Thrombocytopenia: Monitor complete blood cell counts periodically during treatment. Dose delay may be required to allow recovery of platelets. (5.4)
- Embryo-Fetal Toxicity: Can cause fetal harm. Advise pregnant women of the potential risk to a fetus and advise females of reproductive potential to use effective contraception (5.6, 8.1, 8.3).

-----ADVERSE REACTIONS------

The most frequently reported adverse reactions (incidence $\geq 20\%$) are: upper respiratory infection, neutropenia, infusion-related reactions, thrombocytopenia, diarrhea, constipation, anemia, peripheral sensory neuropathy, fatigue, peripheral edema, nausea, cough, pyrexia, dyspnea, and asthenia. (6.1)

To report SUSPECTED ADVERSE REACTIONS, contact Janssen Biotech, Inc. at 1-800-526-7736 (1-800-JANSSEN) or FDA at 1-800-FDA-1088 or www.fda.gov/medwatch.

See 17 for PATIENT COUNSELING INFORMATION and FDAapproved patient labeling.

Revised: 11/2022

- Effects of Daratumumab on Laboratory Tests 7.1 8
 - USE IN SPECIFIC POPULATIONS
 - Pregnancy 8.1
 - Lactation 8.2
 - Females and Males of Reproductive Potential 8.3
 - Pediatric Use 84
 - 8.5 Geriatric Use
- DESCRIPTION 11
- 12 CLINICAL PHARMACOLOGY
 - 12.1 Mechanism of Action
 - 12.2 Pharmacodynamics
 - 12.3 Pharmacokinetics
- 13 NONCLINICAL TOXICOLOGY
- 13.1 Carcinogenesis, Mutagenesis, Impairment of Fertility
- 14 CLINICAL STUDIES
 - 14.1 Newly Diagnosed Multiple Myeloma
 - 14.2 Relapsed/Refractory Multiple Myeloma
- REFERENCES 15
- HOW SUPPLIED/STORAGE AND HANDLING 16
- PATIENT COUNSELING INFORMATION 17

*Sections or subsections omitted from the full prescribing information are not listed

6

FULL PRESCRIBING INFORMATION

1 INDICATIONS AND USAGE

DARZALEX is indicated for the treatment of adult patients with multiple myeloma:

- in combination with lenalidomide and dexamethasone in newly diagnosed patients who are ineligible for autologous stem cell transplant and in patients with relapsed or refractory multiple myeloma who have received at least one prior therapy.
- in combination with bortezomib, melphalan and prednisone in newly diagnosed patients who are ineligible for autologous stem cell transplant.
- in combination with bortezomib, thalidomide, and dexamethasone in newly diagnosed patients who are eligible for autologous stem cell transplant.
- in combination with bortezomib and dexamethasone in patients who have received at least one prior therapy.
- in combination with carfilzomib and dexamethasone in patients with relapsed or refractory multiple myeloma who have received one to three prior lines of therapy.
- in combination with pomalidomide and dexamethasone in patients who have received at least two prior therapies including lenalidomide and a proteasome inhibitor.
- as monotherapy, in patients who have received at least three prior lines of therapy including a proteasome inhibitor (PI) and an immunomodulatory agent or who are double-refractory to a PI and an immunomodulatory agent.

2 DOSAGE AND ADMINISTRATION

2.1 Important Dosing Information

- Administer pre-infusion and post-infusion medications [see Dosage and Administration (2.3)].
- Administer only as an intravenous infusion after dilution in 0.9% Sodium Chloride Injection, USP [see Dosage and Administration (2.5)].
- DARZALEX should be administered by a healthcare provider, with immediate access to emergency equipment and appropriate medical support to manage infusion-related reactions if they occur [see Warnings and Precautions (5.1)].
- Type and screen patients prior to starting DARZALEX [see Warnings and Precautions (5.2)].

2.2 Recommended Dosage

Monotherapy and In Combination with Lenalidomide (D-Rd) or Pomalidomide (D-Pd) and Dexamethasone

The DARZALEX dosing schedule in Table 1 is for combination therapy (4-week cycle regimens) and monotherapy as follows:

- combination therapy with lenalidomide and low-dose dexamethasone for newly diagnosed patients ineligible for autologous stem cell transplant (ASCT) and in patients with relapsed/refractory multiple myeloma
- combination therapy with pomalidomide and low-dose dexamethasone for patients with relapsed/refractory multiple myeloma
- monotherapy for patients with relapsed/refractory multiple myeloma.

The recommended dose of DARZALEX is 16 mg/kg actual body weight administered as an intravenous infusion according to the following dosing schedule:

Table 1:DARZALEX Dosing Schedule in Combination With Lenalidomide or Pomalidomide
(4-Week Cycle) and Low-Dose Dexamethasone and for Monotherapy

Weeks	Schedule
Weeks 1 to 8	weekly (total of 8 doses)
Weeks 9 to 24 ^a	every two weeks (total of 8 doses)
Week 25 onwards until disease progression ^b	every four weeks

^a First dose of the every-2-week dosing schedule is given at Week 9

^b First dose of the every-4-week dosing schedule is given at Week 25

For dosing instructions of combination agents administered with DARZALEX, see Clinical Studies (14) and manufacturer's prescribing information.

In Combination with Bortezomib, Melphalan and Prednisone (D-VMP)

The DARZALEX dosing schedule in Table 2 is for combination therapy with bortezomib, melphalan and prednisone (6-week cycle regimen) for patients with newly diagnosed multiple myeloma ineligible for ASCT.

The recommended dose of DARZALEX is 16 mg/kg actual body weight administered as an intravenous infusion according to the following dosing schedule:

Table 2: DARZALEX Dosing Schedule in Combination With Bortezomib, Melphalan and Prednisone ([VMP], 6-Week Cycle)

Schedule
weekly (total of 6 doses)
every three weeks (total of 16 doses)
every four weeks

^a First dose of the every-3-week dosing schedule is given at Week 7

^b First dose of the every-4-week dosing schedule is given at Week 55

For dosing instructions of combination agents administered with DARZALEX see Clinical Studies (14.1).

In Combination with Bortezomib, Thalidomide and Dexamethasone (D-VTd)

The DARZALEX dosing schedule in Table 3 is for combination therapy with bortezomib, thalidomide, and dexamethasone (4-week cycle regimen) for patients with newly diagnosed multiple myeloma eligible for ASCT.

The recommended dose of DARZALEX is 16 mg/kg actual body weight administered as an intravenous infusion according to the following dosing schedule:

Table 3: DARZALEX Dosing Schedule in Combination With Bortezomib, Thalidomide and Dexamethasone ([VTd]; 4-Week Cycle)

DUAUIIU	Dexamethasone ([+ I u], I + + eek eyele)					
Treatment phase	Weeks	Schedule				
Induction	Weeks 1 to 8	weekly (total of 8 doses)				
	Weeks 9 to 16 ^a	every two weeks (total of 4 doses)				
Stop for high dose chemotherapy and ASCT						
Consolidation	Weeks 1 to 8 ^b	every two weeks (total of 4 doses)				

^a First dose of the every-2-week dosing schedule is given at Week 9

^b First dose of the every-2-week dosing schedule is given at Week 1 upon re-initiation of treatment following ASCT

For dosing instructions of combination agents administered with DARZALEX, see Clinical Studies (14.1) and the manufacturer's prescribing information.

In Combination with Bortezomib and Dexamethasone (D-Vd)

The DARZALEX dosing schedule in Table 4 is for combination therapy with bortezomib and dexamethasone (3-week cycle) for patients with relapsed/refractory multiple myeloma.

The recommended dose of DARZALEX is 16 mg/kg actual body weight administered as an intravenous infusion according to the following dosing schedule:

Table 4: DARZALEX Dosing Schedule With Bortezomib and Dexamethasone (3-Week Cycle)

Weeks	Schedule
Weeks 1 to 9	weekly (total of 9 doses)
Weeks 10 to 24 ^a	every three weeks (total of 5 doses)
Week 25 onwards until disease progression ^b	every four weeks

^a First dose of the every-3-week dosing schedule is given at Week 10

^b First dose of the every-4-week dosing schedule is given at Week 25

For dosing instructions of combination agents administered with DARZALEX see Clinical Studies (14.2) and manufacturer's prescribing information.

In Combination with Carfilzomib and Dexamethasone (DKd)

The recommended dosage for DARZALEX when administered in combination with carfilzomib and dexamethasone (4-week cycle) for patients with relapsed/refractory multiple myeloma is provided in Table 5.

Table 5: DARZALEX Dosing Schedule With Carfilzomib and Dexamethasone (4-Week Cycle)

Weeks	DARZALEX Dose ^c	Schedule
Week 1	8 mg/kg	days 1 and 2 (total 2 doses)
Weeks 2 to 8	16 mg/kg	weekly (total of 7 doses)
Weeks 9 to 24 ^a	16 mg/kg	every two weeks (total of 8 doses)
Week 25 onwards until disease progression ^b	16 mg/kg	every four weeks

^a First dose of the every-2-week dosing schedule is given at Week 9

^b First dose of the every-4-week dosing schedule is given at Week 25

^c Based on actual body weight

For dosing instructions of combination agents administered with DARZALEX see Clinical Studies (14.1) and manufacturer's prescribing information.

Infusion Rates

Administer DARZALEX intravenously at the infusion rate described below in Table 6. Consider incremental escalation of the infusion rate only in the absence of infusion-related reactions.

The recommended dose of 16 mg/kg to be administered on Day 1 when DARZALEX is administered as monotherapy or in combination may be split over two consecutive days, such that an 8 mg/kg dose is administered on Day 1 and Day 2, respectively.

	Dilution volume	Initial rate (first hour)	Rate increment ^a	Maximum rate
Week 1 Infusion				
Option 1 (Single dose infusion)				
Week 1 Day 1 (16 mg/kg)	1,000 mL	50 mL/hour	50 mL/hour every hour	200 mL/hour
Option 2 (Split dose infusion)				
Week 1 Day 1 (8 mg/kg)	500 mL	50 mL/hour	50 mL/hour every hour	200 mL/hour
Week 1 Day 2 (8 mg/kg)	500 mL	50 mL/hour	50 mL/hour every hour	200 mL/hour
Week 2 (16 mg/kg) ^b	500 mL	50 mL/hour	50 mL/hour every hour	200 mL/hour
Week 3 onwards (16 mg/kg) ^c	500 mL	100 mL/hour	50 mL/hour every hour	200 mL/hour

 Table 6:
 Infusion Rates for DARZALEX (16 mg/kg) Administration

^a Consider incremental escalation of the infusion rate only in the absence of infusion-related reactions.

^b Use a dilution volume of 500 mL for the 16 mg/kg dose only if there were no infusion-related reactions the previous week. Otherwise, use a dilution volume of 1,000 mL.

^c Use a modified initial rate (100 mL/hour) for subsequent infusions (i.e. Week 3 onwards) only if there were no infusion-related reactions during the previous infusion. Otherwise, continue to use instructions indicated in the table for the Week 2 infusion rate.

Missed DARZALEX Doses

If a dose of DARZALEX is missed, administer the dose as soon as possible and adjust the dosing schedule to maintain the dosing interval.

2.3 Recommended Concomitant Medications

Pre-infusion Medication

Administer the following pre-infusion medications 1 hour to 3 hours before every DARZALEX infusion:

• Corticosteroid (long- or intermediate-acting)

Monotherapy:

Administer methylprednisolone 100 mg (or equivalent) intravenously. Following the second infusion, consider reducing the dose to 60 mg (or equivalent) administered either orally or intravenously.

In Combination:

Administer dexamethasone 20 mg (or equivalent) orally or intravenously.

When dexamethasone is the background regimen-specific corticosteroid, the dexamethasone dose that is part of the background regimen will serve as pre-medication on DARZALEX infusion days [see Clinical Studies (14)].

Do not administer background regimen-specific corticosteroids (e.g. prednisone) on DARZALEX infusion days when patients have received dexamethasone (or equivalent) as a pre-medication.

- Acetaminophen 650 mg to 1,000 mg orally
- Diphenhydramine 25 mg to 50 mg (or equivalent) orally or intravenously.

Post-infusion Medication

Administer the following post-infusion medications:

Monotherapy:

Administer methylprednisolone 20 mg (or an equivalent dose of an intermediate- or long-acting corticosteroid) orally for 2 days starting the day after the administration of DARZALEX.

In Combination:

Consider administering oral methylprednisolone at a dose of less than or equal to 20 mg (or an equivalent dose of an intermediate- or long-acting corticosteroid) beginning the day after the administration of a DARZALEX infusion.

If a background regimen-specific corticosteroid (e.g. dexamethasone, prednisone) is administered the day after the DARZALEX infusion, additional corticosteroids may not be needed [see Clinical Studies (14)].

For patients with a history of chronic obstructive pulmonary disease, consider prescribing short and long-acting bronchodilators and inhaled corticosteroids. Following the first 4 DARZALEX infusions, consider discontinuing these additional post-infusion medications, if the patient does not experience a major infusion-related reaction.

Prophylaxis for Herpes Zoster Reactivation

Initiate antiviral prophylaxis to prevent herpes zoster reactivation within 1 week after starting DARZALEX and continue for 3 months following the end of treatment [see Adverse Reactions (6.1)].

2.4 Dosage Modifications for Adverse Reactions

No dose reductions of DARZALEX are recommended. Consider withholding DARZALEX to allow recovery of blood cell counts in the event of myelosuppression [see Warnings and Precautions (5.3, 5.4)].

For information concerning drugs given in combination with DARZALEX, see manufacturer's prescribing information.

Infusion-Related Reactions

For infusion-related reactions of any grade/severity, immediately interrupt the DARZALEX infusion and manage symptoms. Management of infusion-related reactions may further require reduction in the rate of infusion, or treatment discontinuation of DARZALEX as outlined below *[see Warnings and Precautions (5.1)]*.

- Grade 1-2 (mild to moderate): Once reaction symptoms resolve, resume the infusion at no more than half the rate at which the reaction occurred. If the patient does not experience any further reaction symptoms, infusion rate escalation may resume at increments and intervals as clinically appropriate up to the maximum rate of 200 mL/hour (Table 6).
- Grade 3 (severe): Once reaction symptoms resolve, consider restarting the infusion at no more than half the rate at which the reaction occurred. If the patient does not experience additional symptoms, resume infusion rate escalation at increments and intervals as outlined in Table 6. Repeat the procedure above in the event of recurrence of Grade 3 symptoms. Permanently discontinue DARZALEX upon the third occurrence of a Grade 3 or greater infusion-related reaction.
- Grade 4 (life-threatening): Permanently discontinue DARZALEX.

2.5 Preparation and Administration

Preparation

DARZALEX is for single dose only.

Prepare the solution for infusion using aseptic technique as follows:

- Calculate the dose (mg), total volume (mL) of DARZALEX solution required and the number of DARZALEX vials needed based on patient actual body weight.
- DARZALEX vials of the same strength with different NDCs are available and can be admixed in the same infusion bag [see Description (11), How Supplied/Storage and Handling (16)].
- Check that the DARZALEX solution is colorless to pale yellow. Do not use if opaque particles, discoloration or other foreign particles are present.

- Remove a volume of 0.9% Sodium Chloride Injection, USP from the infusion bag/container that is equal to the required volume of DARZALEX solution.
- Withdraw the necessary amount of DARZALEX solution and dilute to the appropriate volume by adding to the infusion bag/container containing 0.9% Sodium Chloride Injection, USP as specified in Table 6 *[see Dosage and Administration (2.2)]*. Infusion bags/containers must be made of either polyvinylchloride (PVC), polypropylene (PP), polyethylene (PE) or polyolefin blend (PP+PE). Dilute under appropriate aseptic conditions. Discard any unused portion left in the vial.
- Gently invert the bag/container to mix the solution. Do not shake.
- Parenteral drug products should be inspected visually for particulate matter and discoloration prior to administration, whenever solution and container permit. The diluted solution may develop very small, translucent to white proteinaceous particles, as daratumumab is a protein. Do not use if visibly opaque particles, discoloration or foreign particles are observed.
- If not used immediately, store the diluted solution refrigerated for up to 24 hours at 2°C to 8°C (36°F to 46°F) and/or at room temperature up to 15 hours at 15°C to 25°C (59°F to 77°F). The room temperature storage includes infusion time. Protect from light during storage. Do not freeze.

Administration

- If stored in the refrigerator, allow the solution to come to room temperature. Administer the diluted solution by intravenous infusion using an infusion set fitted with a flow regulator and with an in-line, sterile, non-pyrogenic, low protein-binding polyethersulfone (PES) filter (pore size 0.22 micrometer or 0.2 micrometer). Administration sets must be made of either polyurethane (PU), polybutadiene (PBD), PVC, PP or PE.
- Do not store any unused portion of the infusion solution for reuse. Any unused product or waste material should be disposed of in accordance with local requirements.
- Do not infuse DARZALEX concomitantly in the same intravenous line with other agents.

3 DOSAGE FORMS AND STRENGTHS

DARZALEX is a colorless to pale yellow, preservative-free solution available as:

Injection:

- 100 mg/5 mL (20 mg/mL) in a single-dose vial.
- 400 mg/20 mL (20 mg/mL) in a single-dose vial.

4 CONTRAINDICATIONS

DARZALEX is contraindicated in patients with a history of severe hypersensitivity (e.g. anaphylactic reactions) to daratumumab or any of the components of the formulation [see Warnings and Precautions (5.1)].

5 WARNINGS AND PRECAUTIONS

5.1 Infusion-Related Reactions

DARZALEX can cause severe and/or serious infusion-related reactions including anaphylactic reactions. These reactions can be life-threatening and fatal outcomes have been reported [see Adverse Reactions (6.3)].

In clinical trials (monotherapy and combination: N=2,066), infusion-related reactions occurred in 37% of patients with the Week 1 (16 mg/kg) infusion, 2% with the Week 2 infusion, and cumulatively 6% with subsequent infusions. Less than 1% of patients had a Grade 3/4 infusion-related reaction at Week 2 or subsequent infusions. The median time to onset was 1.5 hours (range: 0 to 73 hours). The incidence of infusion modification due to reactions was 36%. Median durations of 16 mg/kg infusions for the Week 1, Week 2, and subsequent infusions were approximately 7, 4, and 3 hours respectively. Nearly all reactions occurred during infusion or within 4 hours of completing DARZALEX. Prior to the introduction of post-infusion medication in clinical trials, infusion-related reactions occurred up to 48 hours after infusion.

Severe reactions have occurred, including bronchospasm, hypoxia, dyspnea, hypertension, tachycardia, headache, laryngeal edema, pulmonary edema, and ocular adverse reactions, including choroidal effusion, acute myopia, and acute angle closure glaucoma. Signs and symptoms may include respiratory symptoms, such as nasal congestion, cough, throat irritation, as well as chills, vomiting and nausea. Less common signs and symptoms were wheezing, allergic rhinitis, pyrexia, chest discomfort, pruritus, hypotension, and blurred vision *[see Adverse Reactions (6.1)]*.

When DARZALEX dosing was interrupted in the setting of ASCT (CASSIOPEIA) for a median of 3.75 months (range: 2.4 to 6.9 months), upon re-initiation of DARZALEX, the incidence of infusion-related reactions was 11% for the first infusion following ASCT. Infusion rate/dilution volume used upon re-initiation was that used for the last DARZALEX infusion prior to interruption for ASCT. Infusion-related reactions occurring at re-initiation of DARZALEX following ASCT were consistent in terms of symptoms and severity (Grade 3 or 4: <1%) with those reported in previous studies at Week 2 or subsequent infusions.

In EQUULEUS, patients receiving combination treatment (n=97) were administered the first 16 mg/kg dose at Week 1 split over two days i.e. 8 mg/kg on Day 1 and Day 2, respectively. The incidence of any grade infusion-related reactions was 42%, with 36% of patients experiencing infusion-related reactions on Day 1 of Week 1, 4% on Day 2 of Week 1, and 8% with subsequent infusions. The median time to onset of a reaction was 1.8 hours (range: 0.1 to 5.4 hours). The incidence of infusion interruptions due to reactions was 30%. Median durations of infusions were

4.2 hours for Week 1-Day 1, 4.2 hours for Week 1-Day 2, and 3.4 hours for the subsequent infusions.

Pre-medicate patients with antihistamines, antipyretics and corticosteroids. Frequently monitor patients during the entire infusion *[see Dosage and Administration (2.3)]*. Interrupt DARZALEX infusion for reactions of any severity and institute medical management as needed. Permanently discontinue DARZALEX therapy if an anaphylactic reaction or life-threatening (Grade 4) reaction occurs and institute appropriate emergency care. For patients with Grade 1, 2, or 3 reactions, reduce the infusion rate when re-starting the infusion *[see Dosage and Administration (2.4)]*.

To reduce the risk of delayed infusion-related reactions, administer oral corticosteroids to all patients following DARZALEX infusions *[see Dosage and Administration (2.3)]*. Patients with a history of chronic obstructive pulmonary disease may require additional post-infusion medications to manage respiratory complications. Consider prescribing short- and long-acting bronchodilators and inhaled corticosteroids for patients with chronic obstructive pulmonary disease *[see Dosage and Administration (2.3)]*.

Ocular adverse reactions, including acute myopia and narrowing of the anterior chamber angle due to ciliochoroidal effusions with potential for increased intraocular pressure or glaucoma, have occurred with DARZALEX infusion. If ocular symptoms occur, interrupt DARZALEX infusion and seek immediate ophthalmologic evaluation prior to restarting DARZALEX.

5.2 Interference with Serological Testing

Daratumumab binds to CD38 on red blood cells (RBCs) and results in a positive Indirect Antiglobulin Test (Indirect Coombs test). Daratumumab-mediated positive indirect antiglobulin test may persist for up to 6 months after the last daratumumab infusion. Daratumumab bound to RBCs masks detection of antibodies to minor antigens in the patient's serum [see References (15)]. The determination of a patient's ABO and Rh blood type are not impacted [see Drug Interactions (7.1)].

Notify blood transfusion centers of this interference with serological testing and inform blood banks that a patient has received DARZALEX. Type and screen patients prior to starting DARZALEX [see Dosage and Administration (2.1)].

5.3 Neutropenia

DARZALEX may increase neutropenia induced by background therapy [see Adverse Reactions (6.1)].

Monitor complete blood cell counts periodically during treatment according to manufacturer's prescribing information for background therapies. Monitor patients with neutropenia for signs of infection. Consider withholding DARZALEX until recovery of neutrophils.

5.4 Thrombocytopenia

DARZALEX may increase thrombocytopenia induced by background therapy [see Adverse Reactions (6.1)].

Monitor complete blood cell counts periodically during treatment according to manufacturer's prescribing information for background therapies. Consider withholding DARZALEX until recovery of platelets.

5.5 Interference with Determination of Complete Response

Daratumumab is a human IgG kappa monoclonal antibody that can be detected on both, the serum protein electrophoresis (SPE) and immunofixation (IFE) assays used for the clinical monitoring of endogenous M-protein *[see Drug Interactions (7.1)]*. This interference can impact the determination of complete response and of disease progression in some patients with IgG kappa myeloma protein.

5.6 Embryo-Fetal Toxicity

Based on the mechanism of action, DARZALEX can cause fetal harm when administered to a pregnant woman. DARZALEX may cause depletion of fetal immune cells and decreased bone density. Advise pregnant women of the potential risk to a fetus. Advise females with reproductive potential to use effective contraception during treatment with DARZALEX and for 3 months after the last dose *[see Use in Specific Populations (8.1, 8.3)]*.

The combination of DARZALEX with lenalidomide, pomalidomide, or thalidomide is contraindicated in pregnant women, because lenalidomide, pomalidomide, and thalidomide may cause birth defects and death of the unborn child. Refer to the lenalidomide, pomalidomide, or thalidomide prescribing information on use during pregnancy.

6 ADVERSE REACTIONS

The following clinically significant adverse reactions are described elsewhere in the labeling:

- Infusion-related reactions [see Warning and Precautions (5.1)].
- Neutropenia [see Warning and Precautions (5.3)].
- Thrombocytopenia [see Warning and Precautions (5.4)].

6.1 Clinical Trials Experience

Because clinical trials are conducted under widely varying conditions, adverse reaction rates observed in the clinical trials of a drug cannot be directly compared to rates in the clinical trials of another drug and may not reflect the rates observed in practice.

The safety data described below reflects exposure to DARZALEX (16 mg/kg) in 2,459 patients with multiple myeloma including 2,303 patients who received DARZALEX in combination with

background regimens and 156 patients who received DARZALEX as monotherapy. In this pooled safety population, the most common adverse reactions (\geq 20%) were upper respiratory infection, neutropenia, infusion-related reactions, thrombocytopenia, diarrhea, constipation, anemia, peripheral sensory neuropathy, fatigue, peripheral edema, nausea, cough, pyrexia, dyspnea, and asthenia.

<u>Newly Diagnosed Multiple Myeloma Ineligible for Autologous Stem Cell Transplant</u> *Combination Treatment with Lenalidomide and Dexamethasone (DRd)*

The safety of DARZALEX in combination with lenalidomide and dexamethasone was evaluated in MAIA *[see Clinical Studies (14.1)]*. Adverse reactions described in Table 7 reflect exposure to DARZALEX for a median treatment duration of 25.3 months (range: 0.1 to 40.44 months) for daratumumab-lenalidomide-dexamethasone (DRd) and of 21.3 months (range: 0.03 to 40.64 months) for lenalidomide-dexamethasone (Rd).

Serious adverse reactions with a 2% greater incidence in the DRd arm compared to the Rd arm were pneumonia (DRd 15% vs Rd 8%), bronchitis (DRd 4% vs Rd 2%) and dehydration (DRd 2% vs Rd <1%).

Body System	DRd (N=364)			Rd (N=365)	1	-
Adverse Reaction	All Grades	Grade 3	Grade 4	All Grades	Grade 3	Grade 4
	(%)	(%)	(%)	(%)	(%)	(%)
Gastrointestinal disorders				1	-	
Diarrhea	57	7	0	46	4	0
Constipation	41	1	<1	36	<1	0
Nausea	32	1	0	23	1	0
Vomiting	17	1	0	12	<1	0
Infections						
Upper respiratory tract infection ^a	52	2	<1	36	2	<1
Bronchitis ^b	29	3	0	21	1	0
Pneumonia ^c	26	14	1	14	7	1
Urinary tract infection	18	2	0	10	2	0
General disorders and add	ministration sit	e conditions	•	•	•	•
Infusion-related reactions ^d	41	2	<1	0	0	0
Peripheral edema ^e	41	2	0	33	1	0
Fatigue	40	8	0	28	4	0
Asthenia	32	4	0	25	3	<1
Pyrexia	23	2	0	18	2	0
Chills	13	0	0	2	0	0
Musculoskeletal and conn	ective tissue di	sorders	•	•		•
Back pain	34	3	<1	26	3	<1
Muscle spasms	29	1	0	22	1	0
Respiratory, thoracic and	mediastinal di	sorders	1	1		
Dyspnea ^f	32	3	<1	20	1	0
Cough ^g	30	<1	0	18	0	0
Nervous system disorders		1	1	1		
Peripheral sensory neuropathy	24	1	0	15	0	0
Headache	19	1	0	11	0	0
Paresthesia	16	0	0	8	0	0
Metabolism and nutrition	disorders		1	1		
Decreased appetite	22	1	0	15	<1	<1
Hyperglycemia	14	6	1	8	3	1
Hypocalcemia	14	1	<1	9	1	1
Vascular disorders	•	u	1	1		
Hypertension ^h	13	6	<1	7	4	0
Kay: D=daratumumah Pd=lar			1 -		1	1

Table 7:Adverse Reactions Reported in ≥10% of Patients and With at Least a 5% Greater Frequency
in the DRd Arm in MAIA

Key: D=daratumumab, Rd=lenalidomide-dexamethasone.

Acute sinusitis, Bacterial rhinitis, Laryngitis, Metapneumovirus infection, Nasopharyngitis, Oropharyngeal candidiasis, Pharyngitis, Respiratory syncytial virus infection, Respiratory tract infection, Respiratory tract infection viral, Rhinitis, Rhinovirus infection, Sinusitis, Tonsillitis, Tracheitis, Upper respiratory tract infection, Viral pharyngitis, Viral rhinitis, Viral upper respiratory tract infection

^b Bronchiolitis, Bronchitis viral, Respiratory syncytial virus bronchiolitis, Tracheobronchitis

^c Atypical pneumonia, Bronchopulmonary aspergillosis, Lung infection, Pneumocystis jirovecii infection, Pneumocystis jirovecii pneumonia, Pneumonia aspiration, Pneumonia pneumococcal, Pneumonia viral, Pulmonary mycosis

^d Infusion-related reaction includes terms determined by investigators to be related to infusion

^e Generalized edema, Gravitational edema, Edema, Peripheral edema, Peripheral swelling

^f Dyspnea, Dyspnea exertional

^g Cough, Productive cough

^h Blood pressure increased, Hypertension

Laboratory abnormalities worsening during treatment from baseline listed in Table 8.

	DRd (N=364)	DRd (N=364)			Rd (N=365)		
	All Grades (%)	Grade 3 (%)	Grade 4 (%)	All Grades (%)	Grade 3 (%)	Grade 4 (%)	
Leukopenia	90	30	5	82	20	4	
Neutropenia	91	39	17	77	28	11	
Lymphopenia	84	41	11	75	36	6	
Thrombocytopenia	67	6	3	58	7	4	
Anemia	47	13	0	57	24	0	

 Table 8:
 Treatment-Emergent Hematology Laboratory Abnormalities in MAIA

Key: D=daratumumab, Rd=lenalidomide-dexamethasone.

Combination Treatment with Bortezomib, Melphalan and Prednisone

The safety of DARZALEX in combination with bortezomib, melphalan and prednisone was evaluated in ALCYONE *[see Clinical Studies (14.1)]*. Adverse reactions described in Table 9 reflect exposure to DARZALEX for a median treatment duration of 14.7 months (range: 0 to 25.8 months) for daratumumab, bortezomib, melphalan and prednisone (D-VMP) and of 12 months (range: 0.1 to 14.9 months) for VMP.

Serious adverse reactions with at least a 2% greater incidence in the D-VMP arm compared to the VMP arm were pneumonia (D-VMP 11% vs VMP 4%), upper respiratory tract infection (D-VMP 5% vs VMP 1%), and pulmonary edema (D-VMP 2% vs VMP 0%).

Body System	D-VMP (N=3	46)		VMP (N=354)		
Adverse Reaction	All Grades (%)	Grade 3 (%)	Grade 4 (%)	All Grades (%)	Grade 3 (%)	Grade 4 (%)
Infections						
Upper respiratory tract						
infection ^a	48	5	0	28	3	0
Pneumonia ^b	16	12	< 1	6	5	< 1
General disorders and adu	ninistration sit	e conditions				
Infusion-related reactions ^c	28	4	1	0	0	0
Peripheral edema ^d	21	1	< 1	14	1	0
Respiratory, thoracic and	mediastinal dis	sorders		·		
Cough ^e	16	< 1	0	8	< 1	0
Dyspnea ^f	13	2	1	5	1	0
Vascular disorders						
Hypertension ^g	10	4	< 1	3	2	0

Table 9:Adverse Reactions Reported in ≥10% of Patients and With at Least a 5% Greater
Frequency in the D-VMP Arm in ALCYONE

Key: D=daratumumab, VMP=bortezomib-melphalan-prednisone

^a upper respiratory tract infection, bronchitis, bronchitis bacterial, epiglottitis, laryngitis, laryngitis bacterial, metapneumovirus infection, nasopharyngitis, oropharyngeal candidiasis, pharyngitis, pharyngitis streptococcal, respiratory syncytial virus infection, respiratory tract infection, respiratory tract infection viral, rhinitis, sinusitis, tonsillitis, tracheitis, tracheobronchitis, viral pharyngitis, viral rhinitis, viral upper respiratory tract infection

^b pneumonia, lung infection, pneumonia aspiration, pneumonia bacterial, pneumonia pneumococcal, pneumonia streptococcal, pneumonia viral, and pulmonary sepsis

- ^c Infusion-related reaction includes terms determined by investigators to be related to infusion
- ^d edema peripheral, generalized edema, peripheral swelling
- e cough, productive cough
- f dyspnea, dyspnea exertional
- ^g hypertension, blood pressure increased

Laboratory abnormalities worsening during treatment from baseline listed in Table 10.

	D-VMP (N=346)			VMP (N=354	VMP (N=354)		
	All Grades (%)	Grade 3 (%)	Grade 4 (%)	All Grades (%)	Grade 3 (%)	Grade 4 (%)	
Thrombocytopenia	88	27	11	88	26	16	
Neutropenia	86	34	10	87	32	11	
Lymphopenia	85	46	12	83	44	9	
Anemia	47	18	0	50	21	0	

 Table 10:
 Treatment-Emergent Hematology Laboratory Abnormalities in ALCYONE

Key: D=daratumumab, VMP=bortezomib-melphalan-prednisone

<u>Newly Diagnosed Multiple Myeloma Eligible for Autologous Stem Cell Transplant</u> *Combination Treatment with Bortezomib, Thalidomide and Dexamethasone (DVTd)*

The safety of DARZALEX in combination with bortezomib, thalidomide and dexamethasone was evaluated in CASSIOPEIA *[see Clinical Studies (14.1)]*. Adverse reactions described in Table 11 reflect exposure to DARZALEX up to day 100 post-transplant. The median duration of induction/ASCT/consolidation treatment was 8.9 months (range: 7.0 to 12.0 months) for DVTd and 8.7 months (range: 6.4 to 11.5 months) for VTd.

Serious adverse reactions with a 2% greater incidence in the DVTd arm compared to the VTd arm were bronchitis (DVTd 2% vs VTd <1%) and pneumonia (DVTd 6% vs VTd 4%).

 Table 11:
 Adverse Reactions Reported in ≥ 10% of Patients and With at Least a 5% Greater Frequency in the DVTd Arm in CASSIOPEIA

Body System	DVTd (N=530	DVTd (N=536)			VTd (N=538)		
Adverse Reaction	All Grades (%)	Grade 3 (%)	Grade 4 (%)	All Grades (%)	Grade 3 (%)	Grade 4 (%)	
General disorders and adu	ninistration sit	e conditions					
Infusion-related reactions ^a	35	3	<1	0	0	0	
Pyrexia	26	2	<1	21	2	0	
Gastrointestinal disorders							
Nausea	30	4	0	24	2	<1	
Vomiting	16	2	0	10	2	0	
Infections							
Upper respiratory tract infection ^b	27	1	0	17	1	0	
Bronchitis ^c	20	1	0	13	1	0	
Respiratory, thoracic and	mediastinal dis	orders	•		•		
Cough ^d	17	0	0	9	0	0	
Vascular disorders							
Hypertension	10	4	0	5	2	0	

Key: D=daratumumab, VTd=bortezomib-thalidomide -dexamethasone.

^a Infusion-related reaction includes terms determined by investigators to be related to infusion

^b Laryngitis, Laryngitis viral, Metapneumovirus infection, Nasopharyngitis, Oropharyngeal candidiasis, Pharyngitis, Respiratory syncytial virus infection, Respiratory tract infection, Respiratory tract infection viral, Rhinitis, Rhinovirus infection, Sinusitis, Tonsillitis, Tracheitis, Upper respiratory tract infection, Viral pharyngitis, Viral rhinitis, Viral upper respiratory tract infection

^c Bronchiolitis, Bronchitis, Bronchitis chronic, Respiratory syncytial virus bronchitis, Tracheobronchitis

^d Cough, Productive cough

Note: Hematology laboratory related toxicities were excluded and reported separately in the table below

	DVTd (N=536	DVTd (N=536)			VTd (N=538)		
	All Grades (%)	Grade 3 (%)	Grade 4 (%)	All Grades (%)	Grade 3 (%)	Grade 4 (%)	
Lymphopenia	95	44	15	91	37	10	
Leukopenia	82	14	10	57	6	9	
Thrombocytopenia	81	9	5	58	8	3	
Neutropenia	63	19	14	41	10	9	
Anemia	36	4	0	35	5	0	

 Table 12:
 Treatment-Emergent Hematology Laboratory Abnormalities in CASSIOPEIA

Key: D=daratumumab, VTd=bortezomib-thalidomide -dexamethasone.

Relapsed/Refractory Multiple Myeloma

Combination Treatment with Lenalidomide and Dexamethasone

The safety of DARZALEX in combination with lenalidomide and dexamethasone was evaluated in POLLUX *[see Clinical Studies (14.2)]*. Adverse reactions described in Table 13 reflect exposure to DARZALEX for a median treatment duration of 13.1 months (range: 0 to 20.7 months) for daratumumab-lenalidomide-dexamethasone (DRd) and of 12.3 months (range: 0.2 to 20.1 months) for lenalidomide-dexamethasone (Rd). Serious adverse reactions occurred in 49% of patients in the DRd arm compared with 42% in the Rd arm. Serious adverse reactions with at least a 2% greater incidence in the DRd arm compared to the Rd arm were pneumonia (DRd 12% vs Rd 10%), upper respiratory tract infection (DRd 7% vs Rd 4%), influenza and pyrexia (DRd 3% vs Rd 1% for each).

Adverse reactions resulted in discontinuations for 7% (n=19) of patients in the DRd arm versus 8% (n=22) in the Rd arm.

Adverse Reaction	DRd (N=283)			Rd (N=281)		
	All Grades (%)	Grade 3 (%)	Grade 4 (%)	All Grades (%)	Grade 3 (%)	Grade 4 (%)
Infections						
Upper respiratory						
tract infection ^a	65	6	< 1	51	4	0
General disorders and a	dministration sit	e conditions				
Infusion-related reactions ^b	48	5	0	0	0	0
Fatigue	35	6	< 1	28	2	0
Pyrexia	20	2	0	11	1	0
Gastrointestinal disorde	ers					
Diarrhea	43	5	0	25	3	0
Nausea	24	1	0	14	0	0
Vomiting	17	1	0	5	1	0
Respiratory, thoracic an	nd mediastinal dis	sorders				
Cough ^c	30	0	0	15	0	0
Dyspnea ^d	21	3	< 1	12	1	0
Musculoskeletal and con	nnective tissue dis	sorders				
Muscle spasms	26	1	0	19	2	0
Nervous system disorde	rs					
Headache	13	0	0	7	0	0

Table 13:Adverse Reactions Reported in ≥ 10% of Patients and With at Least a 5% Greater
Frequency in the DRd Arm in POLLUX

Key: D=daratumumab, Rd=lenalidomide-dexamethasone.

^a upper respiratory tract infection, bronchitis, sinusitis, respiratory tract infection viral, rhinitis, pharyngitis, respiratory tract infection, metapneumovirus infection, tracheobronchitis, viral upper respiratory tract infection, laryngitis, respiratory syncytial virus infection, staphylococcal pharyngitis, tonsillitis, viral pharyngitis, acute sinusitis, nasopharyngitis, bronchiolitis, bronchitis viral, pharyngitis streptococcal, tracheitis, upper respiratory tract infection bacterial, peiglottitis, laryngitis viral, oropharyngeal candidiasis, respiratory moniliasis, viral rhinitis, acute tonsillitis, rhinovirus infection

^b Infusion-related reaction includes terms determined by investigators to be related to infusion

^c cough, productive cough, allergic cough

^d dyspnea, dyspnea exertional

Laboratory abnormalities worsening during treatment from baseline listed in Table 14.

	DRd (N=283)			Rd (N=281)		
	All Grades	Grade 3	Grade 4	All Grades	Grade 3	Grade 4
	(%)	(%)	(%)	(%)	(%)	(%)
Lymphopenia	95	42	10	87	32	6
Neutropenia	92	36	17	87	32	8
Thrombocytopenia	73	7	6	67	10	5
Anemia	52	13	0	57	19	0

Table 14:	Treatment-Emergent Hematology Laboratory Abnormalities in POLLUX
1 abic 14.	Treatment-Emergent Hematology Eaboratory Abnormances in TOELOX

Key: D=daratumumab, Rd=lenalidomide-dexamethasone.

Combination Treatment with Bortezomib and Dexamethasone

The safety of DARZALEX in combination with bortezomib and dexamethasone was evaluated in CASTOR *[see Clinical Studies (14.2)]*. Adverse reactions described in Table 15 reflect exposure to DARZALEX for a median treatment duration of 6.5 months (range: 0 to 14.8 months) for daratumumab-bortezomib-dexamethasone (DVd) and of 5.2 months (range: 0.2 to 8.0 months) for bortezomib-dexamethasone (Vd) arm.

Serious adverse reactions occurred in 42% of patients in the DVd arm compared with 34% in the Vd arm. Serious adverse reactions with at least a 2% greater incidence in the DVd arm compared to the Vd arm were upper respiratory tract infection (DVd 5% vs Vd 2%), diarrhea and atrial fibrillation (DVd 2% vs Vd 0% for each).

Adverse reactions resulted in discontinuations for 7% (n=18) of patients in the DVd arm versus 9% (n=22) in the Vd arm.

Table 15:Adverse Reactions Reported in ≥10% of Patients and With at Least a 5% GreaterFrequency in the DVd Arm CASTOR

Adverse Reaction	DVd (N=243)			Vd (N=237)		
	All Grades	Grade 3	Grade 4	All Grades	Grade 3	Grade 4
	(%)	(%)	(%)	(%)	(%)	(%)
Nervous system disorders						
Peripheral sensory						
neuropathy	47	5	0	38	6	< 1
General disorders and ad	ministration site	e conditions				
Infusion-related	45	9	0	0	0	0
reactions ^a						
Peripheral edemab	22	1	0	13	0	0
Pyrexia	16	1	0	11	1	0
Infections						
Upper respiratory						
tract infection ^c	44	6	0	30	3	< 1
Gastrointestinal disorders	5					
Diarrhea	32	3	< 1	22	1	0
Vomiting	11	0	0	4	0	0
Respiratory, thoracic and	mediastinal dis	orders				
Cough ^d	27	0	0	14	0	0
Dyspnea ^e	21	4	0	11	1	0

Key: D=daratumumab, Vd=bortezomib-dexamethasone.

^a Infusion-related reaction includes terms determined by investigators to be related to infusion

^b edema peripheral, edema, generalized edema, peripheral swelling

^c upper respiratory tract infection, bronchitis, sinusitis, respiratory tract infection viral, rhinitis, pharyngitis, respiratory tract infection, metapneumovirus infection, tracheobronchitis, viral upper respiratory tract infection, laryngitis, respiratory syncytial virus infection, staphylococcal pharyngitis, tonsillitis, viral pharyngitis, acute sinusitis, nasopharyngitis, bronchiolitis, bronchitis viral, pharyngitis streptococcal, tracheitis, upper respiratory tract infection bacterial, bronchitis bacterial, epiglottitis, laryngitis viral, oropharyngeal candidiasis, respiratory moniliasis, viral rhinitis, acute tonsillitis, rhinovirus infection

^d cough, productive cough, allergic cough

e dyspnea, dyspnea exertional

Laboratory abnormalities worsening during treatment are listed in Table 16.

	DVd (N=243)	DVd (N=243)			Vd (N=237)		
	All Grades (%)	Grade 3 (%)	Grade 4 (%)	All Grades (%)	Grade 3 (%)	Grade 4 (%)	
Thrombocytopenia	90	28	19	85	22	13	
Lymphopenia	89	41	7	81	24	3	
Neutropenia	58	12	3	40	5	< 1	
Anemia	48	13	0	56	14	0	

 Table 16:
 Treatment-Emergent Hematology Laboratory Abnormalities in CASTOR

Key: D=daratumumab, Vd=bortezomib-dexamethasone.

Combination Treatment with Twice-Weekly (20/56 mg/m²) Carfilzomib and Dexamethasone

The safety of DARZALEX in combination with twice weekly carfilzomib and dexamethasone was evaluated in CANDOR *[see Clinical Studies (14.2)]*. Adverse reactions described in Table 17 reflect exposure to DARZALEX for a median treatment duration of 16.1 months (range: 0.1 to

23.7 months) for the daratumumab-carfilzomib-dexamethasone (DKd) group and median treatment duration of 9.3 months (range: 0.1 to 22.4 months) for the carfilzomib-dexamethasone group (Kd).

Serious adverse reactions occurred in 56% of patients who received DARZALEX in combination with Kd and 46% of patients who received Kd. The most frequent serious adverse reactions reported in the DKd arm as compared with the Kd arm were pneumonia (DKd 14% vs Kd 9%), pyrexia (DKd 4.2% vs Kd 2.0%), influenza (DKd 3.9% vs Kd 1.3%), sepsis (DKd 3.9% vs Kd 1.3%), anemia (DKd 2.3% vs Kd 0.7%), bronchitis (DKd 1.9% vs Kd 0%), and diarrhea (DKd 1.6% vs Kd 0%). Fatal adverse reactions within 30 days of the last dose of any study treatment occurred in 10% of 308 patients who received DARZALEX in combination with Kd versus 5% of 153 patients who received Kd. The most frequent fatal adverse reaction was infection (4.5% vs 2.6%).

Permanent discontinuation of DARZALEX due to an adverse reaction occurred in 9% of patients. Adverse reactions (>1%) which resulted in permanent discontinuation of DARZALEX included pneumonia.

Infusion-related reactions that occurred on the day of administration of any DARZALEX dose or on the next day occurred in 18% of patients and that occurred on the day of administration of the first DARZALEX dose or the next day occurred in 12%.

Adverse Reaction	DKd	(N=308)	J	Kd (N=153)
	All Grades	Grades 3 or 4	All Grades	Grades 3 or 4
	(%)	(%)	(%)	(%)
General Disorders and Adminis	stration Site Co	nditions		
Infusion-related reactions ^a	41	12	28	5
Fatigue ^b	32	11	28	8
Pyrexia	20	1.9	15	0.7
Infections	· · · · · · · · · · · · · · · · · · ·	·		·
Respiratory tract infection ^c	40 ^g	7	29	3.3
Pneumonia	18 ^g	13	12	9
Bronchitis	17	2.6	12	1.3
Blood and lymphatic system dis	sorders			
Thrombocytopeniad	37	25	30	16
Anemia ^e	33	17	31	14
Gastrointestinal disorders				
Diarrhea	32	3.9	14	0.7
Nausea	18	0	13	0.7
Vascular Disorders				
Hypertension	31	18	28	13
Respiratory, Thoracic and Med	liastinal Disord	ers		
Cough ^f	21	0	21	0
Dyspnea	20	3.9	22	2.6
Psychiatric disorders				-
Insomnia	18	3.9	11	2

 Table 17:
 Adverse Reactions (≥15%) in Patients Who Received DARZALEX in Combination with Carfilzomib and Dexamethasone (DKd) in CANDOR

Musculoskeletal and connective tissue disorders					
Back pain	16	1.9	10	1.3	

Key: D=daratumumab; Kd=carfilzomib-dexamethasone

- ^a The incidence of infusion related reactions is based on a group of symptoms (including hypertension, pyrexia, rash, myalgia, hypotension, blood pressure increased, urticaria, acute kidney injury, bronchospasm, face edema, hypersensitivity, rash, syncope, wheezing, eye pruritus, eyelid edema, renal failure, swelling face) related to infusion reactions which occurred within 1 day after DKd or Kd administration.
- ^b Fatigue includes fatigue and asthenia.
- ^c Respiratory tract infection includes respiratory tract infection, lower respiratory tract infection, upper respiratory tract infection.
- ^d Thrombocytopenia includes platelet count decreased and thrombocytopenia.
- ^e Anemia includes anemia, hematocrit decreased and hemoglobin decreased.
- ^f Cough includes productive cough and cough.
- ^g Includes fatal adverse reactions.

Adverse Reactions Occurring at a Frequency of < 15%

- **Blood and lymphatic system disorders:** neutropenia, lymphopenia, leukopenia, febrile neutropenia
- **Cardiac disorders:** atrial fibrillation
- Gastrointestinal disorders: vomiting, constipation
- General disorders and administration site conditions: peripheral edema, asthenia, chills
- **Infections:** influenza, urinary tract infection, sepsis, septic shock
- Metabolism and nutrition disorders: decreased appetite, hyperglycemia, hypocalcemia, dehydration
- Musculoskeletal and connective tissue disorders: muscle spasms, arthralgia,

musculoskeletal chest pain

- Nervous system disorders: headache, dizziness, peripheral sensory neuropathy, paresthesia, posterior reversible encephalopathy syndrome
- Respiratory, thoracic and mediastinal disorders: pulmonary edema
- Skin and subcutaneous tissue disorders: rash, pruritus

Combination Treatment with Once-Weekly (20/70 mg/m²) Carfilzomib and Dexamethasone

The safety of DARZALEX in combination with once-weekly carfilzomib and dexamethasone was evaluated in EQUULEUS *[see Clinical Studies (14.2)]*. Adverse reactions described in Table 18 reflect exposure to DARZALEX for a median treatment duration of 19.8 months (range: 0.3 to 34.5 months).

Serious adverse reactions were reported in 48% of patients. The most frequent serious adverse reactions reported were pneumonia (4.7%), upper respiratory tract infection (4.7%), basal cell carcinoma (4.7%), influenza (3.5%), general physical health deterioration (3.5%), and

hypercalcemia (3.5%). Fatal adverse reactions within 30 days of the last dose of any study treatment occurred in 3.5% of patients who died of general physical health deterioration, multi-organ failure secondary to pulmonary aspergillosis, and disease progression.

Permanent discontinuation of DARZALEX due to an adverse reaction occurred in 8% of patients. No adverse reactions which resulted in permanent discontinuation of DARZALEX occurred in more than one patient.

Infusion-related reactions that occurred on the day of administration of any DARZALEX dose or on the next day occurred in 44% of patients. For patients who received the split first dose of DARZALEX, infusion-related reactions that occurred in 36% and 4% on the first and second day of administration of DARZALEX, respectively.

	DKd	(N=85)
Adverse Reaction	All Grades (%)	Grades 3 or 4 (%)
Blood and lymphatic system disorders		
Thrombocytopenia ^a	68	32
Anemia ^b	52	21
Neutropenia ^c	31	21
Lymphopenia ^d	29	25
General disorder and administration sit	e conditions	•
Fatigue ^e	54	18
Infusion-related reactions ^f	53	12
Pyrexia	37	1.2
Infections	· · · · · · · · · · · · · · · · · · ·	
Respiratory tract infection ^g	53	3.5
Bronchitis	19	0
Nasopharyngitis	18	0
Influenza	17	3.5
Gastrointestinal disorders		
Nausea	42	1.2
Vomiting	40	1.2
Diarrhea	38	2.4
Constipation	17	0
Respiratory, thoracic and mediastinal d	isorders	
Dyspnea	35	3.5
Cough ^h	33	0
Vascular disorders		
Hypertension	33	20
Psychiatric disorders		
Insomnia	33	4.7
Nervous system disorders		1
Headache	27	1.2
Musculoskeletal and connective tissue d	isorders	1
Back pain	25	0
Pain in extremity	15	0

Table 18:Adverse Reactions (≥15%) of Patients Who Received DARZALEX in Combination
with Carfilzomib and Dexamethasone in EQUULEUS

Key: D=daratumumab; Kd=carfilzomib-dexamethasone

^a Thrombocytopenia includes platelet count decreased and thrombocytopenia.

^b Anemia includes anemia, hematocrit decreased and hemoglobin decreased.

- ^c Neutropenia includes neutrophil count decreased and neutropenia.
- ^d Lymphopenia includes lymphocyte count decreased and lymphopenia
- ^e Fatigue includes fatigue and asthenia.
- ^f The incidence of infusion related reactions is based on a group of symptoms (including hypertension, pyrexia, rash, myalgia, hypotension, blood pressure increased, urticaria, acute kidney injury, bronchospasm, face edema, hypersensitivity, rash, syncope, wheezing, eye pruritus, eyelid edema, renal failure, swelling face) related to infusion reactions which occurred within 1 day after DKd administration.
- ^g Respiratory tract infection includes respiratory tract infection, lower respiratory tract infection, upper respiratory tract infection.
- ^h Cough includes productive cough and cough.

Adverse Reactions Occurring at a Frequency of < 15%

- Blood and lymphatic system disorders: leukopenia, febrile neutropenia
- **Cardiac disorders:** atrial fibrillation
- Gastrointestinal disorders: pancreatitis
- General disorders and administration site conditions: peripheral edema, chills
- Infections: pneumonia, urinary tract infection, sepsis, septic shock
- Metabolism and nutrition disorders: decreased appetite, hyperglycemia, dehydration, hypocalcemia
- **Musculoskeletal and connective tissue disorders:** muscle spasms, musculoskeletal chest pain, arthralgia
- Nervous system disorders: dizziness, paresthesia, peripheral sensory neuropathy
- Skin and subcutaneous tissue disorders: pruritus, rash

Combination Treatment with Pomalidomide and Dexamethasone

The safety of DARZALEX in combination with pomalidomide and dexamethasone was evaluated in EQUULEUS *[see Clinical Studies (14.2)]*. Adverse reactions described in Table 19 reflect exposure to DARZALEX, pomalidomide and dexamethasone (DPd) for a median treatment duration of 6 months (range: 0.03 to 16.9 months).

The overall incidence of serious adverse reactions was 49%. Serious adverse reactions reported in \geq 5% patients included pneumonia (7%). Adverse reactions resulted in discontinuations for 13% of patients.

Adverse Reaction		DPd (N=103)					
	All Grades (%)	Grade 3 (%)	Grade 4 (%)				
General disorders and administration site conditions							
Fatigue	50	10	0				
Infusion-related reactions ^a	50	4	0				
Pyrexia	25	1	0				
Chills	20	0	0				

Table 19: Adverse Reactions With Incidence ≥10% Reported in EQUULEUS

Adverse Reaction	DPd (N=103)					
	All Grades	Grade 3	Grade 4			
	(%)	(%)	(%)			
Edema peripheral ^b	17	4	0			
Asthenia	15	0	0			
Non-cardiac chest pain	15	0	0			
Pain	11	0	0			
Infections						
Upper respiratory tract infection ^c	50	4	1			
Pneumonia ^d	15	8	2			
Respiratory, thoracic and mediastinal	disorders					
Cough ^e	43	1	0			
Dyspnea ^f	33	6	1			
Nasal congestion	16	0	0			
Gastrointestinal disorders						
Diarrhea	38	3	0			
Constipation	33	0	0			
Nausea	30	0	0			
Vomiting	21	2	0			
Musculoskeletal and connective tissue	disorders					
Muscle spasms	26	1	0			
Back pain	25	6	0			
Arthralgia	22	2	0			
Pain in extremity	15	0	0			
Bone pain	13	4	0			
Musculoskeletal chest pain	13	2	0			
Psychiatric disorders						
Insomnia	23	2	0			
Anxiety	13	0	0			
Nervous system disorders						
Dizziness	21	2	0			
Tremor	19	3	0			
Headache	17	0	0			
Metabolism and nutrition disorders						
Hypokalemia	16	3	0			
Hyperglycemia	13	5	1			
Decreased appetite	11	0	0			

Table 19: Adverse Reactions With Incidence ≥10% Reported in EQUULEUS

Key: D=daratumumab, Pd=pomalidomide-dexamethasone.

^a Infusion-related reaction includes terms determined by investigators to be related to infusion

^b edema, edema peripheral, peripheral swelling.

^c acute tonsillitis, bronchitis, laryngitis, nasopharyngitis, pharyngitis, respiratory syncytial virus infection, rhinitis, sinusitis, tonsillitis, upper respiratory tract infection

^d lung infection, pneumonia, pneumonia aspiration

^e cough, productive cough, allergic cough

^f dyspnea, dyspnea exertional

Laboratory abnormalities worsening during treatment are listed in Table 20.

	DPd (N=103)				
	All Grades (%)	Grade 3 (%)	Grade 4 (%)		
Neutropenia	95	36	46		
Lymphopenia	94	45	26		
Thrombocytopenia	75	10	10		
Anemia	57	30	0		

Table 20: Treatment-Emergent Hematology Laboratory Abnormalities in EQUULEUS

Key: D=daratumumab, Pd=pomalidomide-dexamethasone.

Monotherapy

The safety of DARZALEX was evaluated in 156 adult patients with relapsed and refractory multiple myeloma in three open-label, clinical trials. Patients received DARZALEX 16 mg/kg. The median duration of exposure was 3.3 months (range: 0.03 to 20.04 months).

Serious adverse reactions were reported in 51 (33%) patients. The most frequent serious adverse reactions were pneumonia (6%), general physical health deterioration (3%), and pyrexia (3%).

Adverse reactions resulted in treatment delay for 24 (15%) patients, most frequently for infections. Adverse reactions resulted in discontinuations for 6 (4%) patients.

Adverse reactions occurring in at least 10% of patients are presented in Table 21. Table 22 describes Grade 3–4 laboratory abnormalities reported at a rate of $\geq 10\%$.

		DARZALEX (N=156)		
	All Grades	Grade 3	Grade 4	
Adverse Reaction	(%)	(%)	(%)	
General disorders and administration site	conditions			
Infusion-related reaction ^a	48	3	0	
Fatigue	39	2	0	
Pyrexia	21	1	0	
Chills	10	0	0	
Gastrointestinal disorders				
Nausea	27	0	0	
Diarrhea	16	1	0	
Constipation	15	0	0	
Vomiting	14	0	0	
Musculoskeletal and connective tissue diso	orders			
Back pain	23	2	0	
Arthralgia	17	0	0	
Pain in extremity	15	1	0	
Musculoskeletal chest pain	12	1	0	
Respiratory, thoracic and mediastinal diso	orders			
Cough	21	0	0	
Nasal congestion	17	0	0	
Dyspnea	15	1	0	
Infections				
Upper respiratory tract infection	20	1	0	
Nasopharyngitis	15	0	0	
Pneumonia ^b	11	6	0	
Metabolism and nutrition disorders				
Decreased appetite	15	1	0	
Nervous system disorders				
Headache	12	1	0	
Vascular disorders				
Hypertension	10	5	0	

Table 21: Adverse Reactions With Incidence ≥10% in Patients With Multiple Myeloma Treated With DARZALEX 16 mg/kg

^a Infusion-related reaction includes terms determined by investigators to be related to infusion

^b Pneumonia also includes the terms streptococcal pneumonia and lobar pneumonia.

Table 22:	Treatment-Emergent Grade 3	3-4 Laboratory Abnormalities (≥10%)
-----------	----------------------------	--

	Daratumumab 16 mg/kg (N=156)		
	All Grades (%)	Grade 3 (%)	Grade 4 (%)
Lymphopenia	72	30	10
Neutropenia	60	17	3
Thrombocytopenia	48	10	8
Anemia	45	19	0

Herpes Zoster Virus Reactivation

Prophylaxis for Herpes Zoster Virus reactivation was recommended for patients in some clinical trials of DARZALEX. In monotherapy studies, herpes zoster was reported in 3% of patients. In the combination therapy studies, herpes zoster was reported in 2-5% of patients receiving DARZALEX.

Infections

Grade 3 or 4 infections were reported as follows:

- Relapsed/refractory patient studies: DVd: 21% vs. Vd: 19%; DRd: 28% vs. Rd: 23%; DPd: 28%; DKd^a: 37%, Kd^a: 29%; DKd^b: 21%
 - ^a where carfilzomib 20/56 mg/m² was administered twice-weekly
 - ^b where carfilzomib 20/70 mg/m² was administered once-weekly
- Newly diagnosed patient studies: D-VMP: 23%, VMP: 15%; DRd: 32%, Rd: 23%; DVTd: 22%; VTd: 20%.

Pneumonia was the most commonly reported severe (Grade 3 or 4) infection across studies. In active controlled studies, discontinuations from treatment due to infections occurred in 1-4% of patients.

Fatal infections (Grade 5) were reported as follows:

- Relapsed/refractory patient studies: DVd: 1%, Vd: 2%; DRd: 2%, Rd: 1%; DPd: 2%; DKd^a: 5%, Kd^a: 3%; DKd^b: 0%
 - ^a where carfilzomib 20/56 mg/m² was administered twice-weekly
 - ^b where carfilzomib 20/70 mg/m² was administered once-weekly
- Newly diagnosed patient studies: D-VMP: 1%, VMP: 1%; DRd: 2%, Rd: 2%; DVTd: 0%, VTd: 0%.

Fatal infections were generally infrequent and balanced between the DARZALEX containing regimens and active control arms. Fatal infections were primarily due to pneumonia and sepsis.

Hepatitis B Virus (HBV) Reactivation

Hepatitis B virus reactivation has been reported in less than 1% of patients (including fatal cases) treated with DARZALEX in clinical trials.

Other Clinical Trials Experience

The following adverse reactions have been reported following administration of daratumumab and hyaluronidase for subcutaneous injection:

Nervous System disorders: Syncope

6.2 Immunogenicity

As with all therapeutic proteins, there is the potential for immunogenicity. The detection of antibody formation is highly dependent on the sensitivity and specificity of the assay. Additionally, the observed incidence of antibody (including neutralizing antibody) positivity in an assay may be

influenced by several factors including assay methodology, sample handling, timing of sample collection, concomitant medications, and underlying disease. For these reasons, comparison of the incidence of antibodies in the studies described below with the incidence of antibodies in other studies or to other daratumumab products may be misleading.

In clinical trials of patients with multiple myeloma treated with DARZALEX as monotherapy or as combination therapies, 0.35% (6/1,713) of patients developed treatment-emergent anti-daratumumab antibodies. Of those, 4 patients tested positive for neutralizing antibodies.

6.3 Postmarketing Experience

The following adverse reactions have been identified during post-approval use of daratumumab. Because these reactions are reported voluntarily from a population of uncertain size, it is not always possible to reliably estimate their frequency or establish a causal relationship to drug exposure.

Immune System disorders: Anaphylactic reaction, IRR (including deaths) *Gastrointestinal disorders:* Pancreatitis *Infections:* Cytomegalovirus, Listeriosis

7 DRUG INTERACTIONS

7.1 Effects of Daratumumab on Laboratory Tests

Interference with Indirect Antiglobulin Tests (Indirect Coombs Test)

Daratumumab binds to CD38 on RBCs and interferes with compatibility testing, including antibody screening and cross matching. Daratumumab interference mitigation methods include treating reagent RBCs with dithiothreitol (DTT) to disrupt daratumumab binding *[see References (15)]* or genotyping. Since the Kell blood group system is also sensitive to DTT treatment, supply K-negative units after ruling out or identifying alloantibodies using DTT-treated RBCs.

If an emergency transfusion is required, administer non-cross-matched ABO/RhD-compatible RBCs per local blood bank practices.

Interference with Serum Protein Electrophoresis and Immunofixation Tests

Daratumumab may be detected on serum protein electrophoresis (SPE) and immunofixation (IFE) assays used for monitoring disease monoclonal immunoglobulins (M protein). False positive SPE and IFE assay results may occur for patients with IgG kappa myeloma protein impacting initial assessment of complete responses by International Myeloma Working Group (IMWG) criteria. In patients with persistent very good partial response, where daratumumab interference is suspected, consider using a FDA-approved daratumumab-specific IFE assay to distinguish daratumumab from any remaining endogenous M protein in the patient's serum, to facilitate determination of a complete response.

8 USE IN SPECIFIC POPULATIONS

8.1 Pregnancy

Risk Summary

DARZALEX can cause fetal harm when administered to a pregnant woman. The assessment of associated risks with daratumumab products is based on the mechanism of action and data from target antigen CD38 knockout animal models *(see Data)*. There are no available data on the use of DARZALEX in pregnant women to evaluate drug-associated risk of major birth defects, miscarriage or adverse maternal or fetal outcomes. Animal reproduction studies have not been conducted.

The estimated background risk of major birth defects and miscarriage for the indicated population is unknown. All pregnancies have a background risk of birth defect, loss, or other adverse outcomes. In the U.S. general population, the estimated background risk of major birth defects and miscarriage in clinically recognized pregnancies is 2% to 4% and 15% to 20%, respectively.

The combination of DARZALEX and lenalidomide, pomalidomide, or thalidomide is contraindicated in pregnant women, because lenalidomide, pomalidomide, and thalidomide may cause birth defects and death of the unborn child. Lenalidomide, pomalidomide, and thalidomide are only available through a REMS program. Refer to the lenalidomide, pomalidomide, or thalidomide prescribing information on use during pregnancy.

Clinical Considerations

Fetal/Neonatal Adverse Reactions

Immunoglobulin G1 (IgG1) monoclonal antibodies are transferred across the placenta. Based on its mechanism of action, DARZALEX may cause depletion of fetal CD38 positive immune cells and decreased bone density. Defer administering live vaccines to neonates and infants exposed to DARZALEX *in utero* until a hematology evaluation is completed.

<u>Data</u>

Animal Data

Mice that were genetically modified to eliminate all CD38 expression (CD38 knockout mice) had reduced bone density at birth that recovered by 5 months of age. Data from studies using CD38 knockout animal models also suggest the involvement of CD38 in regulating humoral immune responses (mice), feto-maternal immune tolerance (mice), and early embryonic development (frogs).

8.2 Lactation

Risk Summary

There is no data on the presence of daratumumab in human milk, the effects on the breastfed child, or the effects on milk production. Maternal immunoglobulin G is known to be present in human milk. Published data suggest that antibodies in breast milk do not enter the neonatal and infant circulations in substantial amounts. Because of the potential for serious adverse reactions in the

breastfed child when DARZALEX is administered with lenalidomide, pomalidomide, or thalidomide, advise women not to breastfeed during treatment with DARZALEX. Refer to lenalidomide, pomalidomide, or thalidomide prescribing information for additional information.

8.3 Females and Males of Reproductive Potential

DARZALEX can cause fetal harm when administered to a pregnant woman [see Use in Specific Populations (8.1)].

Pregnancy Testing

With the combination of DARZALEX with lenalidomide, pomalidomide, or thalidomide, refer to the lenalidomide, pomalidomide, or thalidomide labeling for pregnancy testing requirements prior to initiating treatment in females of reproductive potential.

Contraception

Advise females of reproductive potential to use effective contraception during treatment with DARZALEX and for 3 months after the last dose. Additionally, refer to the lenalidomide, pomalidomide, or thalidomide labeling for additional recommendations for contraception.

8.4 Pediatric Use

Safety and effectiveness of DARZALEX in pediatric patients have not been established.

8.5 Geriatric Use

Of the 2,459 patients who received DARZALEX at the recommended dose, 38% were 65 to 74 years of age, and 15% were 75 years of age or older. No overall differences in effectiveness were observed between these patients and younger patients. The incidence of serious adverse reactions was higher in older than in younger patients *[see Adverse Reactions (6.1)]*. Among patients with relapsed and refractory multiple myeloma (n=1,213), the serious adverse reactions that occurred more frequently in patients 65 years and older were pneumonia and sepsis. Within the DKd group in CANDOR, fatal adverse reactions occurred in 14% of patients 65 years and older compared to 6% of patients less than 65 years. Among patients with newly diagnosed multiple myeloma who are ineligible for autologous stem cell transplant (n=710), the serious adverse reactions that occurred more frequently in patients 75 years and older was pneumonia.

11 DESCRIPTION

Daratumumab is an immunoglobulin G1 kappa ($IgG1\kappa$) human monoclonal antibody that binds to CD38 antigen. It is produced in Chinese Hamster Ovary (CHO) cells using recombinant DNA technology. The molecular weight of daratumumab is approximately 148 kDa.

DARZALEX[®] (daratumumab) injection is supplied as a colorless to pale yellow preservative-free solution for intravenous use in a single-dose vial. The pH is 5.5.

Each DARZALEX 20 mL single-dose vial contains (NDC 57894-502-20) 400 mg daratumumab, glacial acetic acid (3.7 mg), mannitol (510 mg), polysorbate 20 (8 mg), sodium acetate trihydrate (59.3 mg), sodium chloride (70.1 mg), and Water for Injection, USP.

Each DARZALEX 5 mL single-dose vial contains (NDC 57894-502-05) 100 mg daratumumab, glacial acetic acid (0.9 mg), mannitol (127.5 mg), polysorbate 20 (2 mg), sodium acetate trihydrate (14.8 mg), sodium chloride (17.5 mg), and Water for Injection, USP.

Each DARZALEX 20 mL single-dose vial contains (NDC 57894-505-20) 400 mg daratumumab, L-histidine (7 mg), L-histidine hydrochloride monohydrate (32.6 mg), L-methionine (20 mg), polysorbate 20 (8 mg), sorbitol (1093 mg), and Water for Injection, USP.

Each DARZALEX 5 mL single-dose vial contains (NDC 57894-505-05) 100 mg daratumumab, L-histidine (1.8 mg), L-histidine hydrochloride monohydrate (8.2 mg), L-methionine (5 mg), polysorbate 20 (2 mg), sorbitol (273.3 mg), and Water for Injection, USP.

12 CLINICAL PHARMACOLOGY

12.1 Mechanism of Action

CD38 is a transmembrane glycoprotein (48 kDa) expressed on the surface of hematopoietic cells, including multiple myeloma and other cell types and tissues and has multiple functions, such as receptor mediated adhesion, signaling, and modulation of cyclase and hydrolase activity. Daratumumab is an IgG1 κ human monoclonal antibody (mAb) that binds to CD38 and inhibits the growth of CD38 expressing tumor cells by inducing apoptosis directly through Fc mediated cross linking as well as by immune-mediated tumor cell lysis through complement dependent cytotoxicity (CDC), antibody dependent cell mediated cytotoxicity (ADCC) and antibody dependent cellular phagocytosis (ADCP). A subset of myeloid derived suppressor cells (CD38+MDSCs), regulatory T cells (CD38+T_{regs}) and B cells (CD38+B_{regs}) are decreased by daratumumab.

12.2 Pharmacodynamics

NK cells express CD38 and are susceptible to daratumumab mediated cell lysis. Decreases in absolute counts and percentages of total NK cells (CD16+CD56+) and activated (CD16+CD56^{dim}) NK cells in peripheral whole blood and bone marrow were observed with DARZALEX treatment.

Exposure-Response Relationship

The exposure-response relationship and time course of pharmacodynamics of DARZALEX have not been fully characterized.

Cardiac Electrophysiology

DARZALEX as a large protein has a low likelihood of direct ion channel interactions. There is no evidence from non-clinical or clinical data to suggest that DARZALEX has the potential to delay ventricular repolarization.

12.3 Pharmacokinetics

Daratumumab area under the concentration-time curve (AUC) increases more than proportionally over a dosage range from 1 to 24 mg/kg (0.06 to 1.5 times the approved recommended dosage) as monotherapy or 1 to 16 mg/kg (0.06 to 1 time the approved recommended dosage) as combination therapy.

Following administration of the approved recommended dosage of DARZALEX as monotherapy or in combination therapy, the mean serum maximal concentration (C_{max}) was approximately 2.7 to 3-fold higher at the end of weekly dosing compared to the first dose. The mean \pm standard deviation (SD) trough serum concentration (C_{min}) at the end of weekly dosing was 573 \pm 332 µg/mL when DARZALEX was administered as monotherapy and 502 \pm 196 to 607 \pm 231 µg/mL when DARZALEX was administered as combination therapy. Split dosing of the first dose resulted in a different PK profile in the first day compared to single dosing; however, similar C_{max} and C_{min} concentrations were both predicted and observed following the administration of the second split dose on Week 1 Day 2.

When DARZALEX was administered as monotherapy, daratum umab steady state was achieved approximately 5 months into the every 4-week dosing period (by the 21st infusion). At steady state, daratum umab mean \pm SD accumulation ratio for C_{max} was 1.6 \pm 0.5.

Distribution

Daratumumab volume of distribution was 4.7 ± 1.3 L as monotherapy and 4.4 ± 1.5 L as combination therapy following administration of the approved dosage.

Elimination

Daratumumab clearance decreased with increasing dose and with multiple dosing. The mean \pm SD linear clearance was estimated to be 171.4 \pm 95.3 mL/day and the mean \pm SD estimated terminal half-life associated with linear clearance was 18 ± 9 days following administration of the approved recommended dosage of DARZALEX as monotherapy. Terminal half-life was similar when DARZALEX was administered as combination therapy.

Specific Populations

No clinically significant differences in the pharmacokinetics of daratumumab as monotherapy or as combination therapy were observed based on sex, age (31 to 93 years), mild [total bilirubin 1 to 1.5 times upper limit of normal (ULN) or aspartate aminotransaminase (AST)>ULN] and moderate (total bilirubin 1.5 to 3 times ULN and any AST) hepatic impairment, or renal impairment [Creatinine clearance (CLcr) 15-89 mL/min]. The effect of severe (total bilirubin >3 times ULN and any AST) hepatic impairment on daratumumab pharmacokinetics is unknown.

Body Weight

The central volume of distribution and clearance of daratumumab increased with increasing body weight.

13 NONCLINICAL TOXICOLOGY

13.1 Carcinogenesis, Mutagenesis, Impairment of Fertility

No carcinogenicity or genotoxicity studies have been conducted with daratumumab. No animal studies have been performed to evaluate the potential effects of daratumumab on reproduction or development, or to determine potential effects on fertility in males or females.

14 CLINICAL STUDIES

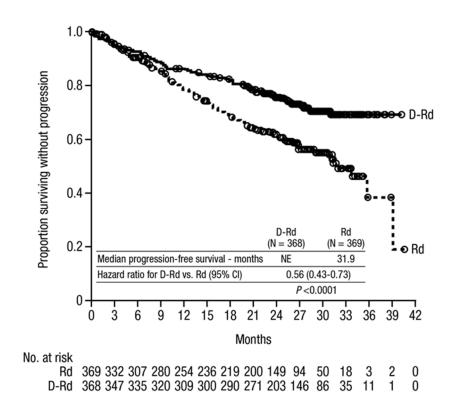
14.1 Newly Diagnosed Multiple Myeloma

Combination Treatment with Lenalidomide and Dexamethasone in Patients Ineligible for Autologous Stem Cell Transplant

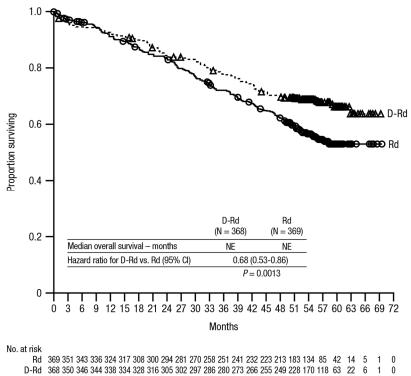
MAIA (NCT02252172), an open-label, randomized, active-controlled trial, compared treatment with DARZALEX 16 mg/kg in combination with lenalidomide and low-dose dexamethasone (DRd) to treatment with lenalidomide and low-dose dexamethasone (Rd) in patients with newly diagnosed multiple myeloma ineligible for autologous stem cell transplant. Lenalidomide (25 mg once daily orally on Days 1-21 of repeated 28-day [4-week] cycles) was given with low dose oral or intravenous dexamethasone 40 mg/week (or a reduced dose of 20 mg/week for patients >75 years or body mass index [BMI] <18.5). On DARZALEX infusion days, the dexamethasone dose was given as a pre-infusion medication. Treatment was continued in both arms until disease progression or unacceptable toxicity.

A total of 737 patients were randomized: 368 to the DRd arm and 369 to the Rd arm. The baseline demographic and disease characteristics were similar between the two treatment groups. The median age was 73 (range: 45-90) years, with 44% of the patients \geq 75 years of age. Fifty-two percent (52%) of patients were male, 92% White, 4% Black or African American, and 1% Asian. Three percent (3%) of patients reported an ethnicity of Hispanic or Latino. Thirty-four (34%) had an Eastern Cooperative Oncology Group (ECOG) performance score of 0, 50% had an ECOG performance score of 1 and 17% had an ECOG performance score of \geq 2. Twenty-seven percent had International Staging System (ISS) Stage I, 43% had ISS Stage II and 29% had ISS Stage III disease. Efficacy was evaluated by progression free survival (PFS) based on International Myeloma Working Group (IMWG) criteria.

MAIA demonstrated an improvement in Progression Free Survival (PFS) in the DRd arm as compared to the Rd arm; the median PFS had not been reached in the DRd arm and was 31.9 months in the Rd arm (hazard ratio [HR]=0.56; 95% CI: 0.43, 0.73; p<0.0001), representing 44% reduction in the risk of disease progression or death in patients treated with DRd.



After a median follow-up of 56 months, MAIA demonstrated an improvement in overall survival (OS) in the DRd arm as compared to the Rd arm (HR=0.68; 95% CI: 0.53, 0.86; p=0.0013), representing a 32% reduction in the risk of death in patients treated in the DRd arm. Median OS was not reached for either arm.



Kaplan-Meier Curve of OS in MAIA

Figure 2:

Additional efficacy results from MAIA are presented in Table 23.

	DRd (N=368)	Rd (N=369)
Overall response (sCR+CR+VGPR+PR) n(%) ^a	342 (92.9%)	300 (81.3%)
p-value ^b	< 0.0001	
Stringent complete response (sCR)	112 (30.4%)	46 (12.5%)
Complete response (CR)	63 (17.1%)	46 (12.5%)
Very good partial response (VGPR)	117 (31.8%)	104 (28.2%)
Partial response (PR)	50 (13.6%)	104 (28.2%)
CR or better (sCR + CR)	175 (47.6%)	92 (24.9%)
p-value ^b	< 0.0001	
VGPR or better (sCR + CR + VGPR)	292 (79.3%)	196 (53.1%)
p-value ^b	< 0.0001	
MRD negativity rate ^{a, c} $n(\%)$	89 (24.2%)	27 (7.3%)
95% CI (%)	(19.9%, 28.9%)	(4.9%, 10.5%)
p-value ^d	< 0.0001	
MRD negativity rate in patients with CR or better ^c		
Number of patients with CR or better	N=175	N=92
MRD negativity rate n(%)	89 (50.9%)	27 (29.3%)
95% CI (%)	(43.2%, 58.5%)	(20.3%, 39.8%)

 Table 23:
 Additional Efficacy Results From MAIA^a

DRd=daratumumab-lenalidomide-dexamethasone; Rd=lenalidomide-dexamethasone; MRD=minimal residual disease; CI=confidence interval

^a Based on intent-to-treat population

^b p-value from Cochran Mantel-Haenszel Chi-Squared test.

^c Based on threshold of 10⁻⁵ using a next-generation sequencing assay (clonoSEQ).

^d p-value from Fisher's exact test

In responders, the median time to response was 1.05 months (range: 0.2 to 12.1 months) in the DRd group and 1.05 months (range: 0.3 to 15.3 months) in the Rd group. The median duration of response had not been reached in the DRd group and was 34.7 months (95% CI: 30.8, not estimable) in the Rd group.

<u>Combination Treatment with Bortezomib, Melphalan and Prednisone (VMP) in Patients</u> <u>Ineligible for Autologous Stem Cell Transplant</u>

ALCYONE (NCT02195479), an open-label, randomized, active-controlled trial, compared treatment with DARZALEX 16 mg/kg in combination with bortezomib, melphalan and prednisone (D-VMP), to treatment with VMP in patients with newly diagnosed multiple myeloma ineligible for autologous stem cell transplant. Bortezomib was administered by subcutaneous (SC) injection at a dose of 1.3 mg/m² body surface area twice weekly at Weeks 1, 2, 4 and 5 for the first 6-week cycle (Cycle 1; 8 doses), followed by once weekly administrations at Weeks 1, 2, 4 and 5 for eight more 6-week cycles (Cycles 2-9; 4 doses per cycle). Melphalan at 9 mg/m², and prednisone at 60 mg/m² were orally administered on Days 1 to 4 of the nine 6-week cycles (Cycles 1-9). DARZALEX was continued until disease progression or unacceptable toxicity.

A total of 706 patients were randomized: 350 to the D-VMP arm and 356 to the VMP arm. The baseline demographic and disease characteristics were similar between the two treatment groups. The median age was 71 (range: 40-93) years, with 30% of the patients \geq 75 years of age. The majority were white (85%), female (54%), 25% had an ECOG performance score of 0, 50% had

an ECOG performance score of 1 and 25% had an ECOG performance score of 2. Nineteen percent of patients had ISS Stage I, 42% had ISS Stage II and 38% had ISS Stage III disease. Efficacy was evaluated by PFS based on IMWG criteria and overall survival (OS).

ALCYONE demonstrated an improvement in PFS in the D-VMP arm as compared to the VMP arm (HR=0.50; 95% CI: 0.38, 0.65; p<0.0001), representing a 50% reduction in the risk of disease progression or death in patients treated with D-VMP. After a median follow-up of 40 months, the median PFS was 36.4 months (95% CI: 32.1, 45.9) in the D-VMP arm and 19.3 months (95% CI: 18.0, 20.4) in the VMP arm.

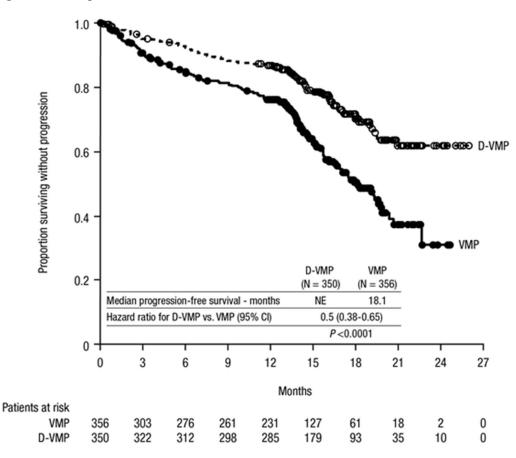
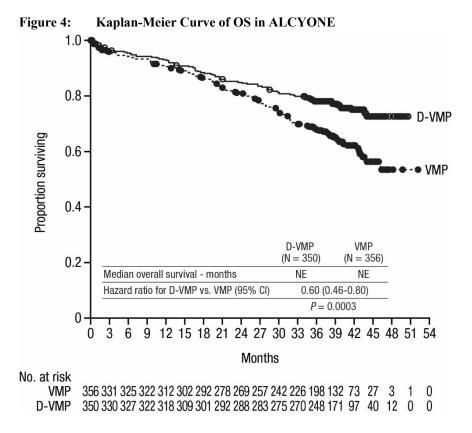


Figure 3: Kaplan-Meier Curve of PFS in ALCYONE^a

^a PFS median follow-up of 16.5 months

After a median follow-up of 40 months, ALCYONE demonstrated an improvement in overall survival (OS) in the D-VMP arm as compared to the VMP arm (HR=0.60; 95% CI: 0.46, 0.80; p=0.0003), representing a 40% reduction in the risk of death in patients treated in the D-VMP arm. Median OS was not reached for either arm.



Additional efficacy results from ALCYONE are presented in Table 24.

	D-VMP (N=350)	VMP (N=356)
Overall response (sCR+CR+VGPR+PR) n(%) ^a	318 (90.9%)	263 (73.9%)
p-value ^b	< 0.0001	
Stringent complete response (sCR)	63 (18.0%)	25 (7.0%)
Complete response (CR)	86 (24.6%)	62 (17.4%)
Very good partial response (VGPR)	100 (28.6%)	90 (25.3%)
Partial response (PR)	69 (19.7%)	86 (24.2%)
MRD negativity rate ^{a, c} n(%)	78 (22.3%)	22 (6.2%)
95% CI (%)	(18.0, 27.0)	(3.9, 9.2)
p-value ^d	< 0.0001	
MRD negativity rate in patients with CR or better ^c		
Number of patients with CR or better	N=149	N=87
MRD negativity rate n(%)	74 (49.7%)	22 (25.3%)
95% CI (%)	(41.4, 58.0)	(16.6, 35.7)

Table 24:	Additional Efficacy Results From ALCYONE
-----------	--

D-VMP = daratumumab-bortezomib-melphalan-prednisone; VMP = bortezomib-melphalan-prednisone; MRD = minimal residual disease; CI = confidence interval

^a Based on intent-to-treat population

^b p-value from Cochran Mantel-Haenszel Chi-Squared test.

^c Based on threshold of 10⁻⁵ using a next-generation sequencing assay (clonoSEQ).

^d p-value from Fisher's exact test.

In responders, the median time to response was 0.79 months (range: 0.4 to 15.5 months) in the D-VMP group and 0.82 months (range: 0.7 to 12.6 months) in the VMP group. The median duration

of response had not been reached in the D-VMP group and was 21.3 months (range: 0.5+, 23.7+) in the VMP group.

<u>Combination Treatment with Bortezomib, Thalidomide and Dexamethasone in Patients</u> <u>Eligible for Autologous Stem Cell Transplant (ASCT)</u>

CASSIOPEIA (NCT02541383), an open-label, randomized, active-controlled trial compared induction and consolidation treatment with DARZALEX 16 mg/kg in combination with bortezomib, thalidomide and dexamethasone (DVTd) to treatment with bortezomib, thalidomide and dexamethasone (VTd) in patients with newly diagnosed multiple myeloma eligible for ASCT. The consolidation phase of treatment began a minimum of 30 days post-ASCT, when the patient had recovered sufficiently, and engraftment was complete. The trial was limited to patients 65 years of age and younger. Bortezomib was administered by subcutaneous (SC) injection or intravenous (IV) injection at a dose of 1.3 mg/m² body surface area twice weekly for two weeks (Days 1, 4, 8, and 11) of repeated 28-day (4-week) induction treatment cycles (Cycles 1-4) and two consolidation cycles (Cycles 5 and 6) following ASCT after Cycle 4. Thalidomide was administered orally at 100 mg daily during the six bortezomib cycles. Dexamethasone (oral or intravenous) was administered at 40 mg on Days 1, 2, 8, 9, 15, 16, 22 and 23 of Cycles 1 and 2, and at 40 mg on Days 1-2 and 20 mg on subsequent dosing days (Days 8, 9, 15, 16) of Cycles 3-4. Dexamethasone 20 mg was administered on Days 1, 2, 8, 9, 15, 16 in Cycles 5 and 6. On the days of DARZALEX infusion, the dexamethasone dose was administered intravenously as a preinfusion medication.

A total of 1,085 patients were randomized: 543 to the DVTd arm and 542 to the VTd arm. The baseline demographic and disease characteristics were similar between the two treatment groups. The median age was 58 years (range: 22 to 65 years). The majority were male (59%), 48% had an ECOG performance score of 0, 42% had an ECOG performance score of 1 and 10% had an ECOG performance score of 2. Forty percent had ISS Stage I, 45% had ISS Stage II and 15% had ISS Stage III disease.

Efficacy was evaluated by stringent Complete Response (sCR) rate at Day 100 post-transplant, Complete Response Rate (CR) at Day 100 post-transplant, and Progression-Free Survival (PFS).

	DVTd (N=543)	VTd (N=542)
Overall response (sCR+CR+VGPR+PR) n(%) ^a	503 (92.6%)	487 (89.9%)
Stringent complete response (sCR)	157 (28.9%)	110 (20.3%)
p-value ^b	0.0010	
Complete response (CR)	54 (9.9%)	31 (5.7%)
Very good partial response (VGPR)	242 (44.6%)	282 (52.0%)
Partial response (PR)	50 (9.2%)	64 (11.8%)

 Table 25:
 Efficacy Results From CASSIOPEIA at Day 100 Post-Transplant

D-VTd = daratumumab-bortezomib-thalidomide-dexamethasone; VTd = bortezomib-thalidomide-dexamethasone

^a Based on intent-to-treat population

^b p-value from Cochran Mantel-Haenszel Chi-Squared test.

CASSIOPEIA demonstrated an improvement in PFS in the DVTd arm as compared to the VTd arm; with a median follow up of 18.8 months, the median PFS had not been reached in either arm. Treatment with DVTd resulted in a reduction in the risk of progression or death by 53% compared to VTd alone (HR=0.47; 95% CI: 0.33, 0.67; p<0.0001).

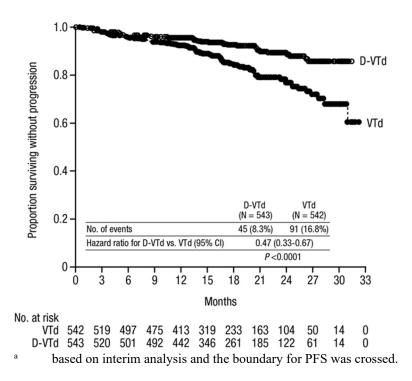


Figure 5: Kaplan-Meier Curve of PFS in CASSIOPEIA^a

14.2 Relapsed/Refractory Multiple Myeloma

Combination Treatment with Lenalidomide and Dexamethasone

POLLUX (NCT02076009), an open-label, randomized, active-controlled trial, compared treatment with DARZALEX 16 mg/kg in combination with lenalidomide and low-dose dexamethasone (DRd) to treatment with lenalidomide and low-dose dexamethasone (Rd) in patients with multiple myeloma who had received at least one prior therapy. Lenalidomide (25 mg once daily orally on Days 1-21 of repeated 28-day [4-week] cycles) was given with low dose oral or intravenous dexamethasone 40 mg/week (or a reduced dose of 20 mg/week for patients >75 years or BMI <18.5). On DARZALEX infusion days, 20 mg of the dexamethasone dose was given as a pre-infusion medication and the remainder given the day after the infusion. For patients on a reduced dexamethasone dose, the entire 20 mg dose was given as a DARZALEX pre-infusion medication. Dose adjustments for lenalidomide and dexamethasone were applied according to manufacturer's prescribing information. Treatment was continued in both arms until disease progression or unacceptable toxicity.

A total of 569 patients were randomized; 286 to the DRd arm and 283 to the Rd arm. The baseline demographic and disease characteristics were similar between the DARZALEX and the control

arm. The median patient age was 65 years (range 34 to 89 years), 11% were \geq 75 years, 59% were male; 69% White, 18% Asian, and 3% African American. Patients had received a median of 1 prior line of therapy. Sixty-three percent (63%) of patients had received prior autologous stem cell transplantation (ASCT). The majority of patients (86%) received a prior PI, 55% of patients had received a prior immunomodulatory agent, including 18% of patients who had received prior lenalidomide; and 44% of patients had received both a prior PI and immunomodulatory agent. At baseline, 27% of patients were refractory to the last line of treatment. Eighteen percent (18%) of patients were refractory to a PI only, and 21% were refractory to bortezomib. Efficacy was evaluated by PFS based on IMWG criteria.

POLLUX demonstrated an improvement in PFS in the DRd arm as compared to the Rd arm (HR=0.37; 95% CI: 0.27, 0.52; p<0.0001), representing a 63% reduction in the risk of disease progression or death in patients treated with DRd. After a median follow-up of 55 months, the median PFS was 45.0 months (95% CI: 34.1, 53.9) in the DRd arm and was 17.5 months (95% CI: 13.9, 20.8) in the Rd arm.

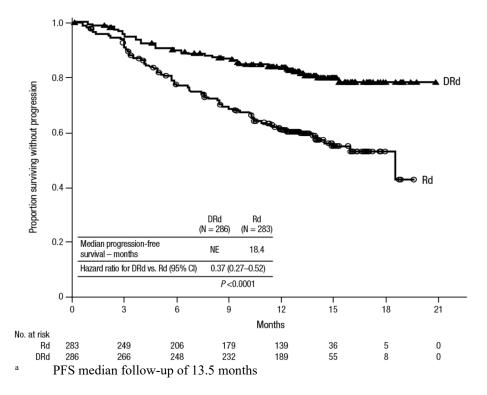


Figure 6: Kaplan-Meier Curve of PFS in POLLUX^a

Additional efficacy results from POLLUX are presented in Table 26.

· · · ·	DRd (N=286)	Rd (N=283)	
Overall response (sCR+CR+VGPR+PR)	261 (91.3%)	211 (74.6%)	
p-value ^b	< 0.0001		
Stringent complete response (sCR)	51 (17.8%)	20 (7.1%)	
Complete response (CR)	70 (24.5%)	33 (11.7%)	
Very good partial response (VGPR)	92 (32.2%)	69 (24.4%)	
Partial response (PR)	48 (16.8%)	89 (31.4%)	

Table 26: Additional Efficacy Results From POLLUX^a

DRd = daratumumab- lenalidomide-dexamethasone; Rd = lenalidomide-dexamethasone

^a Based on Intent-to-treat population

^b p-value from Cochran Mantel-Haenszel Chi-Squared test.

In responders, the median time to response was 1 month (range: 0.9 to 13 months) in the DRd group and 1.1 months (range: 0.9 to 10 months) in the Rd group. The median duration of response had not been reached in the DRd group (range: 1+ to 19.8+ months) and was 17.4 months (range: 1.4 to 18.5+ months) in the Rd group.

With a median follow-up of 13.5 months, 75 deaths were observed; 30 in the DRd group and 45 in the Rd group.

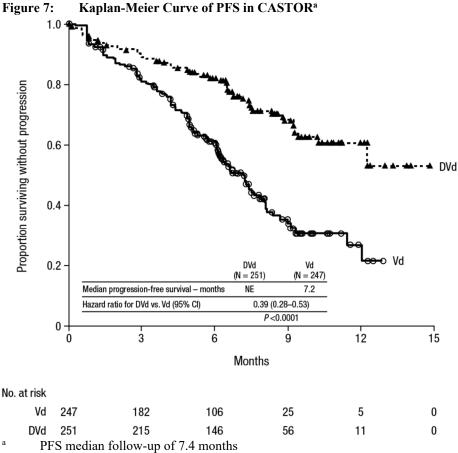
Combination Treatment with Bortezomib and Dexamethasone

CASTOR (NCT02136134), an open-label, randomized, active-controlled Phase 3 trial, compared treatment with DARZALEX 16 mg/kg in combination with bortezomib and dexamethasone (DVd), to treatment with bortezomib and dexamethasone (Vd) in patients with multiple myeloma who had received at least one prior therapy. Bortezomib was administered by SC injection or IV injection at a dose of 1.3 mg/m² body surface area twice weekly for two weeks (Days 1, 4, 8, and 11) of repeated 21 day (3-week) treatment cycles, for a total of 8 cycles. Dexamethasone was administered orally at a dose of 20 mg on Days 1, 2, 4, 5, 8, 9, 11, and 12 of each of the 8 bortezomib cycles (80 mg/week for two out of three weeks of the bortezomib cycle) or a reduced dose of 20 mg/week for patients >75 years, BMI <18.5, poorly controlled diabetes mellitus or prior intolerance to steroid therapy. On the days of DARZALEX infusion, 20 mg of the dexamethasone dose was administered as a pre-infusion medication. For patients on a reduced dexamethasone dose, the entire 20 mg dose was given as a DARZALEX pre-infusion medication. Bortezomib and dexamethasone were given for 8 three-week cycles in both treatment arms; whereas DARZALEX was given until disease progression. However, dexamethasone 20 mg was continued as a DARZALEX pre-infusion medication in the DVd arm. Dose adjustments for bortezomib and dexamethasone were applied according to manufacturer's prescribing information.

A total of 498 patients were randomized; 251 to the DVd arm and 247 to the Vd arm. The baseline demographic and disease characteristics were similar between the DARZALEX and the control arm. The median patient age was 64 years (range 30 to 88 years); 12% were \geq 75 years, 57% were male; 87% White, 5% Asian and 4% African American. Patients had received a median of 2 prior lines of therapy and 61% of patients had received prior autologous stem cell transplantation (ASCT). Sixty-nine percent (69%) of patients had received a prior PI (66% received bortezomib) and 76% of patients received an immunomodulatory agent (42% received lenalidomide). At

baseline, 32% of patients were refractory to the last line of treatment and the proportions of patients refractory to any specific prior therapy were in general well balanced between the treatment groups. Thirty-three percent (33%) of patients were refractory to an immunomodulatory agent only, with 24% patients in the DVd arm and 33% of patients in the Vd arm respectively refractory to lenalidomide. Efficacy was evaluated by PFS based on IMWG criteria.

CASTOR demonstrated an improvement in PFS in the DVd arm as compared to the Vd arm (HR=0.39; 95% CI: 0.28, 0.53; p<0.0001), representing a 61% reduction in the risk of disease progression or death for patients treated with DVd versus Vd. After a median follow-up of 50 months, the median PFS was 16.7 months (95% CI: 13.1, 19.4) in the DVd arm and was 7.1 months (95% CI: 6.2, 7.7) in the Vd arm.



Additional efficacy results from CASTOR are presented in Table 27.

	DVd (N=251)	Vd (N=247)	
Overall response (sCR+CR+VGPR+PR)	199 (79.3%)	148 (59.9%)	
P-value ^b	< 0.0001		
Stringent complete response (sCR)	11 (4.4%)	5 (2.0%)	
Complete response (CR)	35 (13.9%)	16 (6.5%)	
Very good partial response (VGPR)	96 (38.2%)	47 (19.0%)	
Partial response (PR)	57 (22.7%)	80 (32.4%)	

Table 27: Additional Efficacy Results From CASTOR^a

DVd = daratumumab- bortezomib-dexamethasone; Vd = bortezomib-dexamethasone

^a Based on Intent-to-treat population

^b p-value from Cochran Mantel-Haenszel Chi-Squared test.

In responders, the median time to response was 0.8 months (range: 0.7 to 4 months) in the DVd group and 1.5 months (range: 0.7 to 5 months) in the Vd group. The median duration of response had not been reached in the DVd group (range: 1.4+ to 14.1+ months) and was 7.9 months (1.4+ to 12+ months) in the Vd group.

With a median follow-up of 7.4 months, 65 deaths were observed; 29 in the DVd group and 36 in the Vd group were observed.

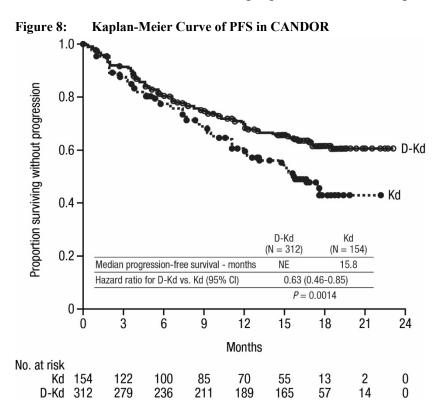
Combination Treatment with Twice-Weekly (20/56 mg/m²) Carfilzomib and Dexamethasone

CANDOR (NCT03158688) was a randomized, open-label, multicenter trial which evaluated the combination of DARZALEX with twice-weekly carfilzomib and dexamethasone (DKd) versus twice-weekly carfilzomib and dexamethasone (Kd) in patients with relapsed or refractory multiple myeloma who had received at least 1 to 3 prior lines of therapy. Patients who had the following were excluded from the trial: known moderate or severe persistent asthma within the past 2 years, known chronic obstructive pulmonary disease (COPD) with a FEV1 <50% of predicted normal, and active congestive heart failure. Randomization was stratified by the ISS (stage 1 or 2 vs stage 3) at screening, prior proteasome inhibitor exposure (yes vs no), number of prior lines of therapy (1 vs \geq 2), or prior cluster differentiation antigen 38 (CD38) antibody therapy (yes vs no).

DARZALEX was administered intravenously at a dose of 8 mg/kg in Cycle 1 on Days 1 and 2. Thereafter, DARZALEX was administered intravenously at a dose of 16 mg/kg on Days 8, 15 and 22 of Cycle 1; Days 1, 8 and 15 and 22 of Cycle 2; Days 1 and 15 of Cycles 3 to 6; and Day 1 of each 28-day cycle until disease progression. Carfilzomib was administered intravenously at a dose of 20 mg/m² in Cycle 1 on Days 1 and 2; at a dose of 56 mg/m² in Cycle 1 on Days 8, 9, 15, and 16 ; and at a dose 56 mg/m² on Days 1, 2, 8, 9, 15, and 16 of each 28-day cycle thereafter. Dexamethasone 20 mg was administered orally or intravenously on Days 1, 2, 8, 9, 15 and 16 and then 40 mg orally or intravenously on Day 22 of each 28-day cycle. For patients >75 years on a reduced dexamethasone dose of 20 mg, the entire 20 mg dose was given as a DARZALEX pre-infusion medication on days when DARZALEX was administered. Dosing of dexamethasone was otherwise split across days when carfilzomib was administered in both study arms. Treatment was continued in both arms until disease progression or unacceptable toxicity.

A total of 466 patients were randomized; 312 to the DKd arm and 154 to the Kd arm. The baseline demographic and disease characteristics were similar between arms. The median age was 64 years (range 29 to 84 years), 9% were \geq 75 years, 58% were male; 79% White, 14% Asian, and 2% Black. Patients had received a median of 2 prior lines of therapy and 58% of patients had received prior autologous stem cell transplantation (ASCT). The majority of patients (92%) received a prior PI and of those 34% were refractory to PI including regimen. Fourty-two percent (42%) of patients had received prior lenalidomide and of those, 33% were refractory to a lenalidomide containing regimen.

Efficacy was evaluated by IRC evaluation of PFS based on the IMWG response criteria. Efficacy results are provided in Figure 8. CANDOR demonstrated an improvement in PFS in the DKd arm as compared to the Kd arm; the median PFS had not been reached in the DKd arm and was 15.8 months in the Kd arm (hazard ratio [HR]=0.63; 95% CI: 0.46, 0.85; p=0.0014), representing 37% reduction in the risk of disease progression or death for patients treated with DKd versus Kd.



Additional efficacy results from CANDOR are presented in Table 28.

	DKd (N=312)	Kd (N=154)
Overall response (sCR+CR+VGPR+PR) n(%)	263 (84%)	115 (75%)
95% CI (%)	(80, 88)	(67, 81)
p-value ^a (1-sided)		0.0040
Complete response (CR)	89 (28%)	16 (10%)
Very good partial response (VGPR)	127 (41%)	59 (38%)
Partial response (PR)	47 (15%)	40 (26%)
MRD [-] CR rate at 12 months n(%) ^b	39 (12%)	2 (1.3%)
95% CI (%)	(9, 17)	(0.2, 4.6)
p-value ^a (1-sided)		<0.0001
MRD [-] CR ^b	43 (14%)	5 (3.2%)

 Table 28:
 Additional Efficacy Results From CANDOR (Intent-to-Treat Population)

DKd = daratumumab-carfilzomib-dexamethasone; Kd =carfilzomib-dexamethasone; MRD [-] CR=minimal residual disease; CI=confidence interval

^a p-value from the stratified Cochran Mantel-Haenszel Chi-Squared test

^b MRD[-]CR (at a 10⁻⁵ level) is defined as achievement of CR per IMWG-URC and MRD[-] status as assessed by the next-generation sequencing assay (ClonoSEQ)

The median time to response was 1 month (range: 1 to 14 months) in the DKd group and 1 month (range: 1 to 10 months) in the Kd group. The median duration of response had not been reached in the DKd group and was 16.6 months (95% CI: 13.9, not estimable) in the Kd group.

<u>Combination Treatment with Once-Weekly (20/70 mg/m²) Carfilzomib and</u> <u>Dexamethasone</u>

EQUULEUS (NCT01998971) was an open-label, multi-cohort trial which evaluated the combination of DARZALEX with one-weekly carfilzomib and dexamethasone in patients with relapsed or refractory multiple myeloma who had received at least 1 to 3 prior lines of therapy. Patients who had the following were excluded from the trial: known moderate or severe persistent asthma within the past 2 years, known chronic obstructive pulmonary disease (COPD) with a FEV1 <50% of predicted normal, or active congestive heart failure (defined as New York Heart Association Class III-IV).

Ten patients were administered DARZALEX at a dose of 16 mg/kg intravenously on Cycle 1, Day 1 and the remaining patients were administered DARZALEX at a dose of 8 mg/kg intravenously on Cycle 1, Days 1 and 2. Thereafter, DARZALEX was administered intravenously at a dose of 16 mg/kg on Days 8, 15 and 22 of Cycle 1; Days 1, 8, 15 and 22 of Cycle 2; Days 1 and 15 of Cycles 3 to 6; and then Day 1 for the remaining cycles of each 28 day cycle. Carfilzomib was administered intravenously once weekly at a dose of 20 mg/m² on Cycle 1 Day 1 and escalated to dose of 70 mg/m² on Cycle 1 Days 8 and 15, and Days 1, 8, and 15 of each subsequent 28-day cycle. In Cycles 1 and 2, dexamethasone 20 mg was administered orally or intravenously on Days 1, 2, 15 and 16 and at a dose of 40 mg on Day 8 and 22; and in cycles 7 and thereafter, dexamethasone 20 mg was administered orally or intravenously on Days 8, 15, and 22. For patients >75 years of age, dexamethasone 20 mg was administered orally or intravenously on U mg was administered orally or intravenously on Days 8, 15, and 22. For patients >75 years of age, dexamethasone 20 mg was administered orally or intravenously or U mg was administered orally or intravenously weekly after the first week. Treatment continued until disease progression or unacceptable toxicity.

The EQUULEUS trial enrolled 85 patients. The median patient age was 66 years (range: 38 to 85 years) with 9% of patients \geq 75 years of age; 54% were male; 80% were White, 3.5% were Black and 3.5% were Asian. Patients in the study had received a median of 2 prior lines of therapy. Seventy-three percent (73%) of patients had received prior ASCT. All patients received prior bortezomib, and 95% of patients received prior lenalidomide. Fifty-nine percent (59%) of patients were refractory to lenalidomide and 29% of patients were refractory to both a PI an IMiD.

Efficacy results were based on overall response rate using IMWG criteria. Efficacy results are provided in Table 29. The median time to response was 0.95 months (range: 0.9, 14.3). The median duration of response was 28 months (95% CI: 20.5, not estimable).

	N=85
Overall response rate (ORR)	69 (81%)
95% CI (%)	(71, 89)
Stringent complete response (sCR)	18 (21%)
Complete response (CR)	12 (14%)
Very good partial response (VGPR)	28 (33%)
Partial response (PR)	11 (13%)
ORR = sCR + CR + VGPR + PR	

Table 29:Efficacy results for EQUULEUS

CI = confidence interval

Combination Treatment with Pomalidomide and Dexamethasone

EQUULEUS (NCT01998971) was an open-label trial in which 103 patients with multiple myeloma who had received a prior PI and an immunomodulatory agent, received 16 mg/kg DARZALEX in combination with pomalidomide and low-dose dexamethasone until disease progression. Pomalidomide (4 mg once daily orally on Days 1-21 of repeated 28-day [4-week] cycles) was given with low dose oral or intravenous dexamethasone 40 mg/week (reduced dose of 20 mg/week for patients >75 years or BMI <18.5). On DARZALEX infusion days, 20 mg of the dexamethasone dose was given as a pre-infusion medication and the remainder given the day after the infusion. For patients on a reduced dexamethasone dose, the entire 20 mg dose was given as a DARZALEX pre-infusion medication.

The median patient age was 64 years (range: 35 to 86 years) with 8% of patients \geq 75 years of age. Patients in the study had received a median of 4 prior lines of therapy. Seventy-four percent (74%) of patients had received prior ASCT. Ninety-eight percent (98%) of patients received prior bortezomib treatment, and 33% of patients received prior carfilzomib. All patients received prior lenalidomide treatment, with 98% of patients previously treated with the combination of bortezomib and lenalidomide. Eighty nine percent (89%) of patients were refractory to bortezomib and lenalidomide.

Efficacy results were based on overall response rate as determined by Independent Review Committee using IMWG criteria (see Table 30).

Table 30: Efficacy Results for EQUULEUS

	N=103
Overall response rate (ORR)	61 (59.2%)
95% CI (%)	(49.1, 68.8)
Stringent complete response (sCR)	8 (7.8%)
Complete response (CR)	6 (5.8%)
Very good partial response (VGPR)	29 (28.2%)
Partial response (PR)	18 (17.5%)

ORR = sCR + CR + VGPR + PR

CI = Confidence Interval

The median time to response was 1 month (range: 0.9 to 2.8 months). The median duration of response was 13.6 months (range: 0.9+ to 14.6+ months).

Monotherapy

SIRIUS (NCT01985126), was an open-label trial evaluating DARZALEX monotherapy in patients with relapsed or refractory multiple myeloma who had received at least 3 prior lines of therapy including a proteasome inhibitor and an immunomodulatory agent or who were double-refractory to a proteasome inhibitor and an immunomodulatory agent. In 106 patients, DARZALEX 16 mg/kg was administered with pre- and post-infusion medication. Treatment continued until unacceptable toxicity or disease progression.

The median patient age was 63.5 years (range: 31 to 84 years), 49% were male and 79% were White. Patients had received a median of 5 prior lines of therapy. Eighty percent of patients had received prior autologous stem cell transplantation (ASCT). Prior therapies included bortezomib (99%), lenalidomide (99%), pomalidomide (63%) and carfilzomib (50%). At baseline, 97% of patients were refractory to the last line of treatment, 95% were refractory to both, a proteasome inhibitor (PI) and immunomodulatory agent, and 77% were refractory to alkylating agents.

Efficacy results were based on overall response rate as determined by the Independent Review Committee assessment using IMWG criteria (see Table 31).

	N=106
Overall response rate (ORR)	31 (29.2%)
95% CI (%)	(20.8, 38.9)
Stringent complete response (sCR)	3 (2.8%)
Complete response (CR)	0
Very good partial response (VGPR)	10 (9.4%)
Partial response (PR)	18 (17.0%)

Table 31:Efficacy Results for SIRIUS

ORR = sCR + CR + VGPR + PR

CI = confidence interval

The median time to response was 1 month (range: 0.9 to 5.6 months). The median duration of response was 7.4 months (range: 1.2 to 13.1+ months).

Study GEN501 (NCT00574288) was an open-label dose escalation trial evaluating DARZALEX monotherapy in patients with relapsed or refractory multiple myeloma who had received at least 2 different cytoreductive therapies. In 42 patients, DARZALEX 16 mg/kg was administered with pre- and post-infusion medication. Treatment continued until unacceptable toxicity or disease progression.

The median patient age was 64 years (range: 44 to 76 years), 64% were male and 76% were White. Patients in the study had received a median of 4 prior lines of therapy. Seventy-four percent of patients had received prior ASCT. Prior therapies included bortezomib (100%), lenalidomide (95%), pomalidomide (36%) and carfilzomib (19%). At baseline, 76% of patients were refractory to the last line of treatment, 64% of patients were refractory to both, a PI and an immunomodulatory agent, and 60% of patients were refractory to alkylating agents.

Overall response rate was 36% (95% CI: 21.6, 52.0%) with 1 CR and 3 VGPR. The median time to response was 1 month (range: 0.5 to 3.2 months). The median duration of response was not estimable (range: 2.2 to 13.1+ months).

15 REFERENCES

1. Chapuy, CI, RT Nicholson, MD Aguad, et al., 2015, Resolving the daratumumab interference with blood compatibility testing, Transfusion, 55:1545-1554 (accessible at http://onlinelibrary.wiley.com/doi/10.1111/trf.13069/epdf).

16 HOW SUPPLIED/STORAGE AND HANDLING

How Supplied

DARZALEX[®] (daratumumab) injection is a colorless to pale yellow, preservative-free solution for intravenous infusion.

NDC 57894-502-05 and NDC 57894-505-05 each contain one 100 mg/5 mL single-dose vial

NDC 57894-502-20 and NDC 57894-505-20 each contain one 400 mg/20 mL single-dose vial

Storage and Stability

Store in a refrigerator at 2°C to 8°C (36°F to 46°F).

Do not freeze or shake. Protect from light. This product contains no preservative.

17 PATIENT COUNSELING INFORMATION

Advise the patient to read the FDA-approved patient labeling (Patient Information).

Infusion-Related Reactions

Advise patients to seek immediate medical attention for any of the following signs and symptoms of infusion-related reactions: itchy, runny or blocked nose; fever, chills, nausea, vomiting, throat irritation, cough, headache, dizziness or lightheadedness, tachycardia, chest discomfort, wheezing,

shortness of breath or difficulty breathing, itching, and blurred vision [see Warnings and Precautions (5.1)].

<u>Neutropenia</u>

Advise patients to contact their healthcare provider if they have a fever [see Warnings and Precautions (5.3)].

Thrombocytopenia

Advise patients to contact their healthcare provider if they notice signs of bruising or bleeding [see Warnings and Precautions (5.4)].

Interference with Laboratory Tests

Advise patients to inform their healthcare providers, including personnel at blood transfusion centers that they are taking DARZALEX, in the event of a planned transfusion [see Warnings and Precautions (5.2)].

Advise patients that DARZALEX can affect the results of some tests used to determine complete response in some patients and additional tests may be needed to evaluate response *[see Warnings and Precautions (5.5)]*.

Hepatitis B Virus (HBV) Reactivation

Advise patients to inform healthcare providers if they have ever had or might have a hepatitis B infection and that DARZALEX could cause hepatitis B virus to become active again [see Adverse Reactions (6.1)].

Embryo-Fetal Toxicity

Advise pregnant women of the potential hazard to a fetus. Advise females of reproductive potential to inform their healthcare provider of a known or suspected pregnancy [see Warnings and Precautions (5.6), Use in Specific Populations (8.1, 8.3)].

Advise females of reproductive potential to avoid becoming pregnant during treatment with DARZALEX and for 3 months after the last dose [see Use in Specific Populations (8.1, 8.3)].

Advise patients that lenalidomide, pomalidomide, or thalidomide has the potential to cause fetal harm and has specific requirements regarding contraception, pregnancy testing, blood and sperm donation, and transmission in sperm. Lenalidomide, pomalidomide, and thalidomide are only available through a REMS program [see Use in Specific Populations (8.1, 8.3)].

Hereditary Fructose Intolerance (HFI)

DARZALEX contains sorbitol. Advise patients with HFI of the risks related to sorbitol [see Description (11)].

Manufactured by: Janssen Biotech, Inc. Horsham, PA 19044, USA U.S. License Number 1864

For patent information: www.janssenpatents.com

© 2015-2021 Janssen Pharmaceutical Companies

PATIENT INFORMATION DARZALEX[®] (Dar'-zah-lex) (daratumumab) injection, for intravenous use

DARZALEX may be used with other medicines called lenalidomide, thalidomide or pomalidomide. You should also read the Medication Guide that comes with lenalidomide, thalidomide or pomalidomide if you use DARZALEX with these medicines.

What is DARZALEX?

DARZALEX is a prescription medicine used to treat adults with multiple myeloma:

- in combination with the medicines lenalidomide and dexamethasone in people with newly diagnosed multiple myeloma who cannot receive a type of stem cell transplant that uses their own stem cells (autologous stem cell transplant) and in people whose multiple myeloma has come back or did not respond to treatment who have received at least one prior medicine to treat multiple myeloma.
- in combination with the medicines bortezomib, melphalan and prednisone, in people with newly diagnosed multiple myeloma who cannot receive a type of stem cell transplant that uses their own stem cells (autologous stem cell transplant).
- in combination with the medicines bortezomib, thalidomide, and dexamethasone in newly diagnosed people who are eligible to receive a type of stem cell transplant that uses their own stem cells (autologous stem cell transplant).
- in combination with the medicines bortezomib and dexamethasone, in people who have received at least one prior medicine to treat multiple myeloma.
- in combination with the medicines carfilzomib and dexamethasone, in people whose multiple myeloma has come back or did not respond to treatment who have received one to three prior medicines to treat multiple myeloma.
- in combination with the medicines pomalidomide and dexamethasone in people who have received at least two prior medicines to treat multiple myeloma, including lenalidomide and a proteasome inhibitor.
- alone in people who have received at least three prior medicines, including a proteasome inhibitor and an immunomodulatory agent, **or** did not respond to a proteasome inhibitor and an immunomodulatory agent.

It is not known if DARZALEX is safe and effective in children.

Do not receive DARZALEX:

if you have a history of a severe allergic reaction to daratumumab or any of the ingredients in DARZALEX. See the end of this leaflet for a complete list of ingredients in DARZALEX.

Before you receive DARZALEX, tell your healthcare provider about all of your medical conditions, including if you:

- have a history of breathing problems.
- have had shingles (herpes zoster).
- have ever had or might now have a hepatitis B infection as DARZALEX could cause hepatitis B virus to become active again. Your healthcare provider will check you for signs of this infection before, during and for some time after treatment with DARZALEX. Tell your healthcare provider right away if you get worsening tiredness or yellowing of your skin or white part of your eyes.
- have hereditary fructose intolerance (HFI). DARZALEX contains sorbitol. Sorbitol is a source of fructose. People with HFI cannot break down fructose, which may cause serious side effects.
- are pregnant or plan to become pregnant. DARZALEX may harm your unborn baby. Tell your healthcare provider right away if you become pregnant or think that you may be pregnant during treatment with DARZALEX.
 - Females who are able to become pregnant should use an effective method of birth control (contraception) during treatment and for 3 months after your last dose of DARZALEX. Talk to your healthcare provider about birth control methods that you can use during this time.
 - Before starting DARZALEX in combination with lenalidomide, pomalidomide, or thalidomide, females and males must agree to the instructions in the lenalidomide, pomalidomide, or thalidomide REMS program.
 - The lenalidomide, pomalidomide, and thalidomide REMS has more information about effective methods of birth control, pregnancy testing, and blood donation for females who can become pregnant.
 - For males who have female partners who can become pregnant, there is information in the lenalidomide, pomalidomide, and thalidomide REMS about sperm donation and how lenalidomide, pomalidomide, and thalidomide can pass into human semen.
- are breastfeeding or plan to breastfeed. It is not known if DARZALEX passes into your breast milk. You should not
 breastfeed during treatment with DARZALEX. Talk to your healthcare provider about the best way to feed your
 baby during treatment with DARZALEX.

Tell your healthcare provider about all the medicines you take, including prescription and over-the-counter medicines, vitamins, and herbal supplements.

How will I receive DARZALEX?

Reference ID: 5070072

DARZALEX may be given alone or together with other medicines used to treat multiple myeloma. •

- DARZALEX will be given to you by your healthcare provider by intravenous (IV) infusion into your vein.
- Your healthcare provider will decide the time between doses as well as how many treatments you will receive. •
- Your healthcare provider will give you medicines before each dose of DARZALEX and after each dose of • DARZALEX to help reduce the risk of infusion-related reactions.

If you miss any appointments, call your healthcare provider as soon as possible to reschedule your appointment.

What are the possible side effects of DARZALEX?

DARZALEX may cause serious reactions, including:

Infusion-related reactions. Infusion-related reactions are common with DARZALEX. Serious allergic reactions and reactions due to release of certain substances by your body (systemic) that can lead to death, can happen with DARZALEX. Your healthcare provider may temporarily stop your infusion or completely stop treatment with DARZALEX if you have infusion-related reactions. Get medical help right away if you get any of the following symptoms: throat tightness or

irritation

0

0

0

0

0

0

- shortness of breath or trouble breathing 0
- dizziness or lightheadedness 0
- (hypotension)
- cough 0
- wheezing 0
- heart beating faster than usual 0
- low oxygen in the blood (hypoxia) 0
- Changes in blood tests. DARZALEX can affect the results of blood tests to match your blood type. These • changes can last for up to 6 months after your final dose of DARZALEX. Your healthcare provider will do blood tests to match your blood type before you start treatment with DARZALEX. Tell all of your healthcare providers that you are being treated with DARZALEX before receiving blood transfusions.
- Decreases in blood cell counts. DARZALEX can decrease white blood cell counts which help fight infections and . blood cells called platelets which help to clot blood. Decreases in blood cell counts are common with DARZALEX. but can be severe. Your healthcare provider will check your blood cell counts during treatment with DARZALEX. Tell your healthcare provider if you develop fever or have signs of bruising or bleeding.

The most common side effects of DARZALEX include:

cold-like symptoms • (upper respiratory

- nerve damage causing tingling, • numbness or pain
- tiredness
- diarrhea • constipation

infection)

- swollen hands, ankles, or feet
- decreased red blood • cells
- nausea .

These are not all the possible side effects of DARZALEX.

Call your doctor for medical advice about side effects. You may report side effects to FDA at 1-800-FDA-1088.

General information about the safe and effective use of DARZALEX.

Medicines are sometimes prescribed for purposes other than those listed in a Patient Information leaflet. You can ask your pharmacist or healthcare provider for information about DARZALEX that is written for health professionals.

What are the ingredients in DARZALEX?

Active ingredient: daratumumab

Inactive ingredients: may include glacial acetic acid, L-histidine, L-histidine hydrochloride monohydrate, L-methionine, mannitol, polysorbate 20, sodium acetate trihydrate, sodium chloride, sorbitol, and water for injection.

Manufactured by: Janssen Biotech, Inc., Horsham, PA 19044, USA; U.S. License Number 1864

For patent information: www.janssenpatents.com

© 2015-2021 Janssen Pharmaceutical Companies For more information, call 1-800-526-7736 or go to www.DARZALEX.com.

This Patient Information has been approved by the U.S. Food and Drug Administration.

Revised: 11/2022

blurred vision 0

cough

fever

shortness of breath

feeling weak

0

- headache
- itchina high blood pressure

runny or stuffy nose

- eye pain
- vomiting 0 chills 0
- 0 fever

nausea

chest discomfort 0

2